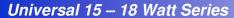
# MW172KB





# Medical Switch-Mode Power Supply

## 3 Year Warranty

- ·100-240VAC Universal Input
- ·Desktop and Wall-Plug Style with Interchangeable Blades\* (Kit sold separately)
- •3.3V to 24V Single Output Models, up to 18W
- ·Modified and Custom Designs
- ·Regulated Output with Low Ripple
- ·Impact-Resistant Polycarbonate Enclosure
- •No load Power Consumption < 0.50W
- •Designed to meet EISA Requirements (see page 3 for details).





International Safety Standard Approvals







Specifications	S	All Specifica	tions are typical at nominal i	input, full load at 25°C unles	ss otherwise stated.
<b>Output Specification</b>	ıs		<b>General Specification</b>	ons	
Line and Load Voltage Regulation	Excluding Cord	Line: +/-1% Load: +/-5%	Topology		Switching - Fixed Frequency Flyback
			Efficiency		Designed to meet EISA
Ripple		1% Vp-p max.			Requirements - see page 3
Transient Response		0.5mS for 50% Load Change, typical.	Hold-up Time	@ 115VAC	18mS, min.
Protection		Overcurrent Protection (Hiccup). Short Circuit Protection	Dialectric Withstand		4,000VAC or 5,656VDC Primary-Secondary; 1,500VAC or 2,150VDC Primary - F.G; 500VDC Secondary - F.G.
<b>Input Specifications</b>			Ot		· ·
Input Voltage Range	Universal Input	100-240VAC, -10%, +10%	Storage Temp.		-30° C to 85° C
			Approvals and Safety Standards		UL60601-1 IEC/EN60601-1
Line Frequency		47-63Hz	Salety Standards		EMC: EN60601-1-2/ EN55024
Input Current	90 VAC	0.4A, max.			
Protection		Internal Primary Current Fuse,	MTBF		100,000 Calculated Hours
		Inrush Limiting	Case and		Desktop Style:
<b>Environmental Spec</b>	ifications		Dimensions		3.3"L x 1.81"W x 1.26"H
Thermal	Operating Temperature	0° C to 40° C			84.6mm L x 46mm W x 33mm H
Performance	full load, no derating, convection cooling, Non- vented case		Case Material		Black 94V0 Polycarbonate
			Cord and Connectors		18AWG, 1,800mm 2 conductor. (5V, 6V model: 1,500mm). Ault #3 connector.
Relative Humidity	Non-condensing	5% to 95%			Other connectors are available.
Altitude		0 to 10,000 feet			

# MW172KB Universal 15-18 Watt Series

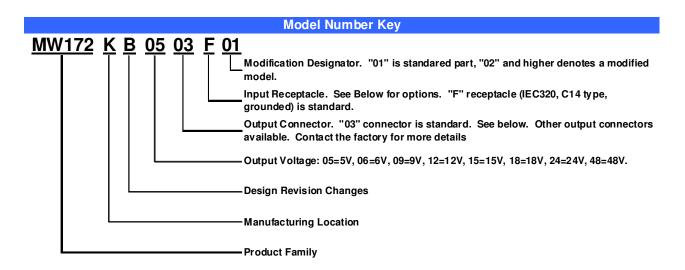


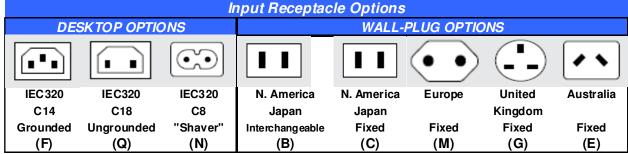
# Medical Switch Mode Power Supply

### 3 Year Warranty

		OUTPUT PARAMETERS		
Model Number	Volts (V)	Output Current (max)	Max Watts	Ripple (Vp-p max)
MW172KB0503F01	5 V	3.00 A	15.0 W	50mV
MW172KB0603F01	6 V	2.50 A	15.0 W	60mV
MW172KB0903F01	9 V	2.00 A	18.0 W	90mV
MW172KB1203F01	12 V	1.50 A	18.0 W	120mV
MW172KB1503F01	15 V	1.20 A	18.0 W	150mV
MW172KB1803F01	18 V	1.00 A	18.0 W	180mV
MW172KB2403F01	24 V	0.75 A	18.0 W	240mV

Note: Part numbers above include #3 output connector and IEC320 C14 grounded input receptacle. See below for other options.





Notes: 1. For Desktop options, choose the applicable letter above.

- 2. For Wall-plug options, choose the applicable letter above. The model will then be fitted only with the receptacle chosen. The North American blade version (B) will be an interchangeable blade. The other options (C), (M), (G), and (E), will be fixed blades molded in the case.
- 3. Blade Kit is available which will include one each of a EU, UK, and Aust blade. Kit part number is KT1027K. Can be used with (B) version only, to allow blades to be interchanged.

# MW170KB





# Medical Switch Mode Power Supply

## 3 Year Warranty

#### 2007 Energy Independence and Security Act - EISA

The Energy Independence and Security Act of 2007 was passed in December of 2007 and addresses minimum efficiency standards and standby levels for Class A external power supplies that are 250 Watts and under. This law stipulates that external power supplies manufactured on July 1, 2008 and beyond meet certain minimum efficiency and standby criteria as defined below.

#### Minimum Efficiency Criteria:

Active mode is defined as when a power supply's input is connected to a line voltage AC and it's output is connected to a DC or AC load, drawing a portion of the product's power output. Depending upon the power rating for the power supply, it must meet the minimum efficiency criteria outlined below.

#### **Energy-Efficiency Criteria for Active Mode:**

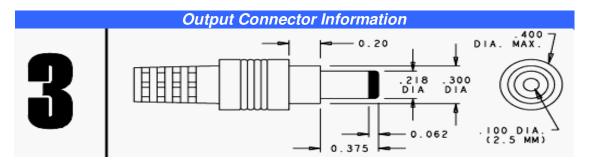
Output Power on Adapter Label
0 to < 1 Watt
> 1 watt to ≤ 51 watts
> 51 watts

Minimum Average Efficiency Percentage  $\geq 0.50$  \* output power on the label  $\geq [0.09$  \* Ln (output power on adapter label)] + 0.50  $\geq 0.85$ 

#### **Energy Consumption Criteria for No Load Mode:**

The power supply must also meet a requirement for when its input is connected to line voltage AC but its output is not connected to a load. Depending upon the power output of the supply, it must keep its energy consumption below the following values:

Output Power on Adapter Label 0 to < 250 Watts <u>Maximum Power Consumption in No-Load Mode</u> ≤ 0.50 watts



#### Notes:

- 1. Center Contact = Positive
- 2. Connector is Switchcraft 760 plug or equivalent.
- 3. Suggested Mating Connector is Switchcraft 712A jack or equivalent.
- 4. Other output connector options are available. Contact your local representative for details.

Data Sheet © 2008 SL Power Electronics Corp. The information and specifications contained herein are believed to be correct at the time of publication. Rev. 2-15-2009 However, SL Power accepts no responsibility for consequences arising from reproduction errors or inaccuracies. Specifications are subject to change without notice.