

## T-1 3/4 (5mm) SOLID STATE LAMP

PRELIMINARY SPEC

Part Number: WP7113SYC/J2

SUPER BRIGHT YELLOW

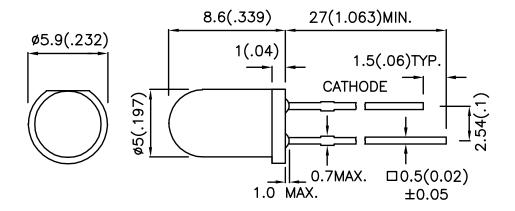
### **Features**

- •LOW POWER CONSUMPTION.
- ●POPULAR T-1 3/4 DIAMETER PACKAGE.
- •GENERAL PURPOSE LEADS.
- •RELIABLE AND RUGGED.
- •LONG LIFE SOLID STATE RELIABILITY.
- •AVAILABLE ON TAPE AND REEL.
- ●RoHS COMPLIANT.

# **Description**

The Super Bright device is based on light emitting diode chip made from AllnGaP.

# **Package Dimensions**



- 1. All dimensions are in millimeters (inches).
  2. Tolerance is ±0.25(0.01") unless otherwise noted.
  3. Lead spacing is measured where the leads emerge from the package.
- 4. Specifications are subject to change without notice.





SPEC NO: DSAH6345 **REV NO: V.1** DATE: JUL/25/2007 **PAGE: 1 OF 4** APPROVED: WYNEC **CHECKED: Allen Liu** DRAWN: W.J.HUA ERP: 1101021216

# **Kingbright**

## **Selection Guide**

Part No.	Dice	Lens Type	lv (mcd) [2] @ 20mA		Viewing Angle [1]
			Min.	Тур.	201/2
WP7113SYC/J2	SUPER BRIGHT YELLOW (AllnGaP)	WATER CLEAR	2200	3800	20°

### Notes:

1. 01/2 is the angle from optical centerline where the luminous intensity is 1/2 the optical centerline value.

2.Luminous Intensity / Luminous Flux: +/-15%.

# Electrical / Optical Characteristics at Ta=25°C

Symbol	Parameter	Device	Тур.	Max.	Units	Test Conditions
λpeak	Peak Wavelength	Super Bright Yellow	590		nm	IF=20mA
λD [1]	Dominant Wavelength	Super Bright Yellow	589		nm	IF=20mA
Δλ1/2	Spectral Line Half-width	Super Bright Yellow	20		nm	IF=20mA
С	Capacitance	Super Bright Yellow	45		pF	VF=0V;f=1MHz
VF [2]	Forward Voltage	Super Bright Yellow	2.3	2.8	V	IF=20mA
IR	Reverse Current	Super Bright Yellow		10	uA	VR = 5V

- Notes: 1. Wavelength: +/-1nm. 2. Forward Voltage: +/-0.1V.

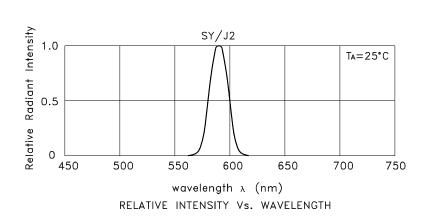
# Absolute Maximum Ratings at TA=25°C

Parameter	Super Bright Yellow			
Power dissipation	84			
DC Forward Current	30			
Peak Forward Current [1]	140	mA		
Reverse Voltage	5	V		
Operating/Storage Temperature -40°C To +85°C				
Lead Solder Temperature [2]	260°C For 3 Seconds			
Lead Solder Temperature [3]	Solder Temperature [3] 260°C For 5 Seconds			

- 1. 1/10 Duty Cycle, 0.1ms Pulse Width.
- 2. 2mm below package base.
- 3. 5mm below package base.

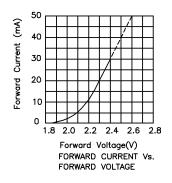
SPEC NO: DSAH6345 **REV NO: V.1** DATE: JUL/25/2007 PAGE: 2 OF 4 APPROVED: WYNEC **CHECKED: Allen Liu** DRAWN: W.J.HUA ERP: 1101021216

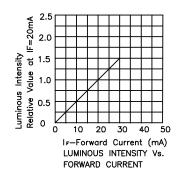
# Kingbright

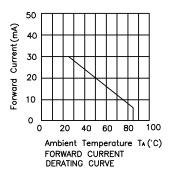


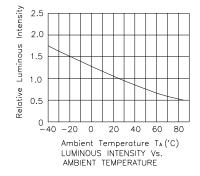
**Super Bright Yellow** 

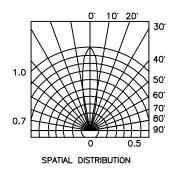
WP7113SYC/J2







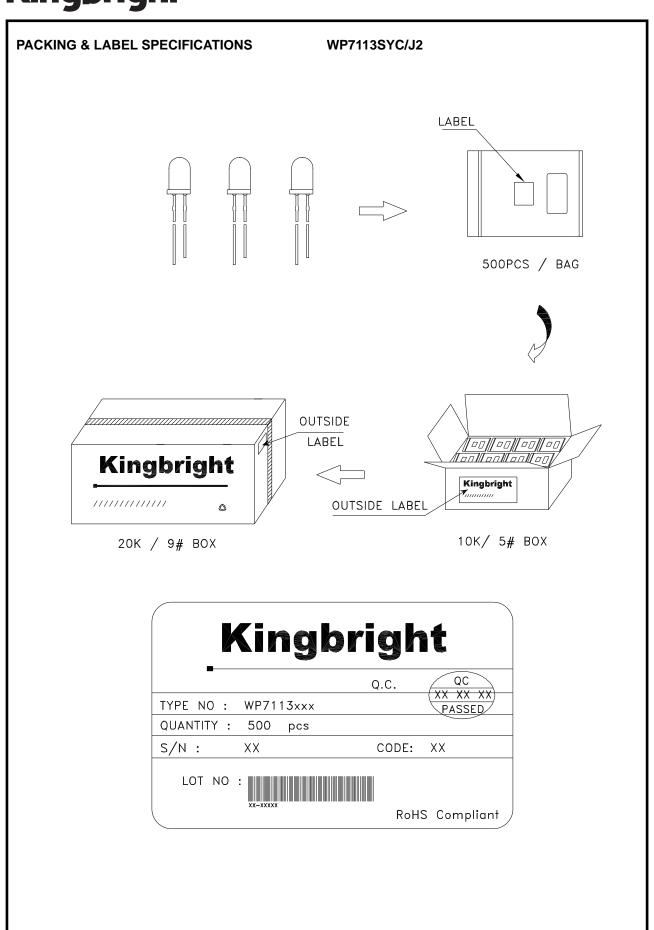




SPEC NO: DSAH6345 REV NO: V.1 DATE: JUL/25/2007
APPROVED: WYNEC CHECKED: Allen Liu DRAWN: W.J.HUA

PAGE: 3 OF 4 ERP: 1101021216

# **Kingbright**



SPEC NO: DSAH6345 APPROVED: WYNEC REV NO: V.1 CHECKED: Allen Liu DATE: JUL/25/2007 DRAWN: W.J.HUA PAGE: 4 OF 4 ERP: 1101021216