# 12mm TO 30mm COIN CELL HOLDERS

Single and Dual "Printed Circuit" Cell Holders for Lithium Coin Cells. Designed for easy battery replacement. Will accommodate diameters from 12mm to 30mm and heights from 1.6mm to 7.7mm. Some holders will accept more than two cells if they fall within the heights specified. Designed to accept: Duracell, Eveready, Panasonic, Ray-O-Vac, Sanyo, Varta, Toshiba, Seiko and other major battery manufacturers.

- Low profile for high density packaging
- Contacts feature clearly marked polarities to help guard against improper insertion.
- Reliable spring tension assures low contact resistance
- Retains battery securely to withstand shock and vibration
- Unique notched slots assure quick and easy battery insertion and replacement
- Base material UL Rated 94V-0. Impervious to most industrial solvents
- Operating temperature range: -60°F to +293°F (-50°C to +145°C)
- Advanced air-flow design pattern enhances air circulation around battery

### **IDEALLY SUITED FOR...**

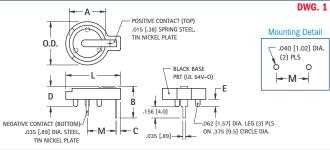
- · Computer memory, power transfer and back-up systems
- · Video and telecommunications power back-up
- · Preprogrammed video and electronic games
- · Microprocessors and Microcomputer memory hold (desktop and laptop applications)
- · Industrial and commercial security and alarm systems
- · Communications power sources
- PC/104 applications

## For 12mm to 16mm & "1/3N"









For 20mm

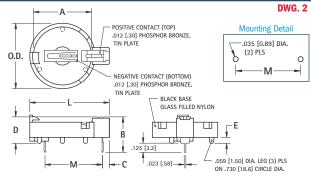








- Suitable for 2025 and 2032 cells
- Battery "Pop-in" design for compact applications
- Finger pressure lever disengages battery



## For 20mm to 30mm



SINGLE CELL HOLDER

(3-VOLT)






DUAL CELL HOLDER (6-VOLT)

DWG. 3







- Cat. No. 101 is designed to maximize PC Board Capacity
- Allows components to be placed underneath the holder
- Ideal when board space is more important than board height; such as PC/104 applications

Δ	5110.0
O.D.  POSITIVE CONTACT (TO .020 [.51] SPRING STE TIN NICKEL PLATE  NEGATIVE CONTACT (I020 [.51] SPRING STE TIN NICKEL PLATE	OSO [1.52] DIA. (2) PLS OSO [1.27] DIA. (2) PLS O O M — M — M

CAT. NO.	DWG. NO.	NO. OF CELLS	A	В	C	D	E	L	O.D.	M	CELL	BATTERY CROSS REFERENCE
499	1	1	.495 (12.6)	.695 (17.7)	.060 (1.5)	.580 (14.7)	.100 (2.6)	.750 (19.1)	.593 (15.1)	.393 (10.0)	"1/3N"	DL 1/3N, K58L, CR 1/3N
500 501	1	1 2	.495 (12.6) .495 (12.6)	.435 (11.0) .505 (12.8)	.060 (1.5) .060 (1.5)	.280 (7.1) .380 (9.7)	.100 (2.6) .100 (2.6)	.750 (19.1) .750 (19.1)	.593 (15.1) .593 (15.1)	.393 (10.0) .393 (10.0)	12mm	BR1216, CR1216, BR1220, CL1220, CR1220, BR1225
502	1	1	.635 (16.1)	.460 (11.7)	.060 (1.5)	.285 (7.3)	.100 (2.6)	.897 (22.8)	.750 (19.1)	.463 (11.8)	40	DD4040 0D4040 0D4040 0D4000+
502-3	1	1	.635 (16.1)	.505 (12.8)	.060 (1.5)	.312 (7.9)	.100 (2.6)	.897 (22.8)	.750 (19.1)	.463 (11.8)	16mm	BR1616, CR1612, CR1616, CR1620, CR1632*
1066	2	1	.807 (20.1)	.485 (12.3)	.093 (2.4)	.363 (9.2)	.081 (2.1)	1.089 (27.7)	.906 (23.0)	.787 (20.0)	20mm	BR2025, CR2025, DL2025, BR2032, CR2032
101	3	1	.796 (20.2)	.593 (15.1)	.070 (1.8)	.374 (9.5)	.179 (4.6)	1.130 (28.7)	.896 (22.8)	.807 (20.5)	- 20mm	BR2016, CR2016, DL2016, BR2020, CL2020, BR2025, CR2025, DL2025, BR2032, CR2032, DL2032
103	3	1	.796 (20.2)	.513 (13.0)	.070 (1.8)	.335 (8.5)	.100 (2.6)	1.130 (28.7)	.896 (22.8)	.807 (20.5)		
106	3	1	.796 (20.2)	.513 (13.0)	.064 (1.6)	.335 (8.5)	.100 (2.6)	1.219 (31.0)	1.093 (27.8)	.807 (20.5)		
1026	3	2	.796 (20.2)	.630 (16.0)	.064 (1.6)	.452 (11.5)	.100 (2.6)	1.219 (31.0)	1.093 (27.8)	.807 (20.5)		
104	3	1	.911 (23.1)	.513 (13.0)	.060 (1.5)	.335 (8.5)	.100 (2.6)	1.150 (29.2)	1.000 (25.4)	.807 (20.5)		DD0300 010300 0D0300 DD030E 0D030E D1030E
107	3	1	.911 (23.1)	.513 (13.0)	.082 (2.1)	.335 (8.5)	.100 (2.6)	1.219 (31.0)	1.093 (27.8)	.807 (20.5)	23mm	BR2320, CL2320, CR2320, BR2325, CR2325, DL2325, BR2330, CL2330, BR2335, CR2354**
1027	3	2	.911 (23.1)	.630 (16.0)	.064 (1.6)	.452 (11.5)	.100 (2.6)	1.219 (31.0)	1.093 (27.8)	.807 (20.5)		
105	3	1	.935 (23.7)	.513 (13.0)	.064 (1.6)	.335 (8.5)	.100 (2.6)	1.219 (31.0)	1.093 (27.8)	.807 (20.5)	24mm	CR2430, DL2430, CR2450***, DL2450***,
1025	3	2	.935 (23.7)	.630 (16.0)	.064 (1.6)	.452 (11.5)	.100 (2.6)	1.219 (31.0)	1.093 (27.8)	.807 (20.5)		
1025-7	3	1	.935 (23.7)	.681 (17.3)	.064 (1.6)	.503 (12.8)	.100 (2.6)	1.219 (31.0)	1.093 (27.8)	.807 (20.5)		CR2477****
301	3	1	1.187 (30.1)	.513 (13.0)	.070 (1.8)	.335 (8.5)	.100 (2.6)	1.425 (36.2)	1.297 (32.9)	.807 (20.5)	30mm	BR3032

\*For Cat. No. 502-3 (1) cell only. \*\* For Cat. No. 1027 (1) cell only. \*\*\* For Cat No. 1025 (1) cell only. \*\*\*\*For Cat. No. 1025-7 (1) cell only.

Tel (718) 956-8900 • Fax (718) 956-9040

(800) 221-5510 • kec@keyelco.com

