# **S01 Series, Molded Plastic Cell Module**



## **Overview**

KEMET S01 Series Supercapacitors are bank modules in which the cells are encased in a plastic holder.

# **Applications**

Typical applications include wind turbine pitch control, starting systems, automotive subsystems, backup power/UPS, ride through/power conditioning, and renewable energy systems.

## **Benefits**

- 16 80 V working voltage
- · Individually balanced cells
- IP-54 rated
- · Threaded, protected terminals
- Operating temperature range of -40°C to +65°C
- · Optional voltage and over temperature signal
- Cycle life > 500,000 cycles
- RoHS Compliant
- · Made in USA



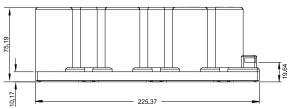
# **Part Number System**

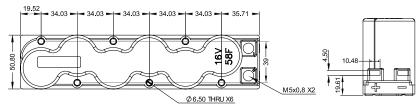
<b>S</b> 01	P	M	5805	K	16	Α	Uxxx
Series	Configuration Code Balancing	Configuration Code Capacitor Type	Capacitance Code (µF)	Capacitance Tolerance	Rated Voltage (VDC)	Termination Code	C-Spec
Supercapacitor, Bank Module, Molded Plastic Holder	P = Passive without clamping	M = Snap-in, multi-pin style	First three digits represent significant figures. Fourth digit specifies number of zeros.	K = ±10% R = -0%	016 = 16 V 080 = 80 V	A = The first mechanical configuration of a particular part number	Blank = No monitor U808 = Digital Overvoltage and analog over temperature monitor U809 = Digital Overvoltage and digital over temperature monitor U810 = Overvoltage and Overtemperature monitor through CAN Bus



# **Dimensions - Millimeters**

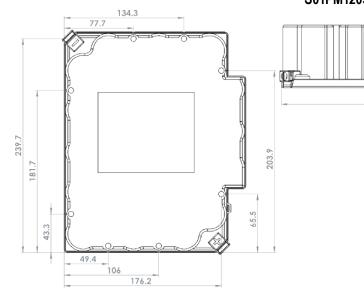
## S01PM5805K016A

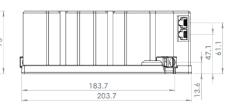




## S01PM1205R080A S01PM1205R080AU809

247.2





Dorf Number	L		V	V	Н		
Part Number	Nominal	Tolerance	Nominal	Tolerance	Nominal	Tolerance	
S01PM5805K016A	225.37	+/-1.0	50.8	+/-1.0	75.19	+/-1.0	
S01PM1205R080A	238	+/-1.0	247	+/-1.0	74	+/-1.0	
S01PM1205R080AU809	238	+/-1.0	247	+/-1.0	74	+/-1.0	



# **Performance Characteristics**

Item	Performance Characteristics				
Rated Voltage	16 – 81 VDC				
Surge Voltage	17 – 85 VDC				
Isolation Voltage/High Potential	2,500 V				
Capacitance Range	12 – 58 F				
Capacitance Tolerance	±10%, -0%				
Temperature Range	-40°C to +65°C				
Storage Temperature Range	-40°C to +70°C				
Townson the second scientists	Capacitance Change: Within ±5% of initial specified value				
Temperature Characteristics	Internal Resistance (ESR): Within 100% of initial specified value				
1.16 DC	10 years, rated voltage, 25°C				
Life, DC	Δ C < 30% decrease, ESR < 100% increase				
Life Endurance	1,000 hours, rated voltage, 65°C				
Life, Endurance	Δ C < 30% decrease, ESR < 100% increase				
Life Chalf	1,000 hours, no voltage, 70°C				
Life, Shelf	Δ C < 20% decrease, ESR < 100% increase				
Life Coale	> 500,000 cycles, rated to half rated voltage, 25°C				
Life, Cycle	Δ C < 30% decrease, ESR < 100% increase				
Maximum Number in Series	40 (750 V)				
Standards Compliance	RoHS, UL810a				

# **Approvals**

Series / Partnumber	Test Type	Test Standard	Date completed (or estimated)	
	Vibration	IEC 60068-2-6	January 2011	
S01PM5805K016A	Mechanical shock	IEC 60068-2-27	January 2011	
SUTPMOODKUTOA	Underwriters Laboratory	UL810A	March 2011	
	SAE Safety And Abuse	SAE J2464	pending Q1 2014	
S01PM1205R080A S01PM1205R080AU809 S02AT5006R016AU808 S02AT1656R048AU808	pen	pending Q1 2014		



# **Environmental Compliance**

All KEMET supercapacitors are RoHS Compliant.



# **Table 1 – Ratings & Part Number Reference**

Part Number	S01PM5805K016A	S01PM1205R080A1	S01PM1205R080AU8091				
Parameter							
Capacitance (F)	58	11.6	11.6				
Capacitance Tolerance	±10%	-0%	-0%				
Rated Voltage (V)	16	81	81				
Surge Voltage (V)	17	85	85				
Impedance [AC 1 kHz] (mΩ)	≤15	≤80	≤80				
ESR [DC] (mΩ)	≤23	≤90	≤90				
Leakage Current [72 h] (mA)	<25	125	125				
Continuous Current Rating (A)	19	10	10				
Maximum Peak Current 1 s (A)	200	200	200				
Short Circuit Peak Current (A)	1,000	700	700				
Cell Management	Passive	Passive	Passive				
Overvoltage & Over Temperature Monitor			Yes				
	Energy	/Power					
Maximum Stored Energy (Wh)	2.1	10.6	10.6				
Energy Density (Wh/kg)	2.8	2.7	2.7				
Energy Density (Wh/L)	3.6	3.5	3.5				
Power Density (kW/kg)	5.8	6.3	6.3				
Power Density (kW/L)	7.4	2.3	2.3				
Maximum Power (kW/kg)	1.8	3	3				
Physical							
Configuration Code	PM	PM	PM				
L x W x H (mm)	225 x 51 x 76	238 x 247 x 74	238 x 247 x 74				
Weight (kg)	0.76	3	3				
Volume (ml)	594	3900 3900					

<sup>&</sup>lt;sup>1</sup>Preliminary (See Prototype Sample Disclaimer)



# **Mounting**

Specific users guide with mounting instructions ship with module.

# **Packaging Quantities**

Part Number	Capacitance (F)	Rated Voltage	Package Type	Package Quantity	Box Weight	Box Length	Box Width	Box Height
S01PM5805K016A	58	16	Вох	1	2 lbs (0.9 kgs)	10.0" (254 mm)	6.0" (153 mm)	3.5" (89 mm)
S01PM1205R080A	12	80	Carton	1	7 lbs (3.2 kgs)	11.0" (279 mm)	8.5" (216 mm)	3.5" (89 mm)
S01PM1205R080AU809	12	80	Carton	1	7 lbs (3.2 kgs)	11.0" (279 mm)	8.5" (216 mm)	3.5" (89 mm)

# **Standard Marking**

- KEMET logo
- Rated voltage
- · Rated capacitance
- · Terminal markings



# **KEMET Corporation World Headquarters**

2835 KEMET Way Simpsonville, SC 29681

Mailing Address: P.O. Box 5928 Greenville, SC 29606

www.kemet.com Tel: 864-963-6300 Fax: 864-963-6521

## **Corporate Offices**

Fort Lauderdale, FL Tel: 954-766-2800

#### **North America**

#### Southeast

Lake Mary, FL Tel: 407-855-8886

#### **Northeast**

Wilmington, MA Tel: 978-658-1663

#### Central

Novi, MI

Tel: 248-306-9353

#### West

Milpitas, CA Tel: 408-433-9950

#### Mexico

Guadalajara, Jalisco Tel: 52-33-3123-2141

## Europe

## Southern Europe

Paris, France Tel: 33-1-4646-1006

Sasso Marconi, Italy Tel: 39-051-939111

#### **Central Europe**

Landsberg, Germany Tel: 49-8191-3350800

Kamen, Germany Tel: 49-2307-438110

## **Northern Europe**

Bishop's Stortford, United Kingdom Tel: 44-1279-460122

Espoo, Finland

Tel: 358-9-5406-5000

#### Asia

#### **Northeast Asia**

Hong Kong

Tel: 852-2305-1168

Shenzhen, China Tel: 86-755-2518-1306

Beijing, China

Tel: 86-10-5829-1711

Shanghai, China Tel: 86-21-6447-0707

Taipei, Taiwan Tel: 886-2-27528585

#### **Southeast Asia**

Singapore

Tel: 65-6586-1900

Penang, Malaysia Tel: 60-4-6430200

Bangalore, India Tel: 91-806-53-76817

Note: KEMET reserves the right to modify minor details of internal and external construction at any time in the interest of product improvement. KEMET does not assume any responsibility for infringement that might result from the use of KEMET Capacitors in potential circuit designs. KEMET is a registered trademark of KEMET Electronics Corporation.



#### **Disclaimer**

All product specifications, statements, information and data (collectively, the "Information") in this datasheet are subject to change. The customer is responsible for checking and verifying the extent to which the Information contained in this publication is applicable to an order at the time the order is placed.

All Information given herein is believed to be accurate and reliable, but it is presented without guarantee, warranty, or responsibility of any kind, expressed or implied.

Statements of suitability for certain applications are based on KEMET Electronics Corporation's ("KEMET") knowledge of typical operating conditions for such applications, but are not intended to constitute – and KEMET specifically disclaims – any warranty concerning suitability for a specific customer application or use. The Information is intended for use only by customers who have the requisite experience and capability to determine the correct products for their application. Any technical advice inferred from this Information or otherwise provided by KEMET with reference to the use of KEMET's products is given gratis, and KEMET assumes no obligation or liability for the advice given or results obtained.

Although KEMET designs and manufactures its products to the most stringent quality and safety standards, given the current state of the art, isolated component failures may still occur. Accordingly, customer applications which require a high degree of reliability or safety should employ suitable designs or other safeguards (such as installation of protective circuitry or redundancies) in order to ensure that the failure of an electrical component does not result in a risk of personal injury or property damage.

Although all product—related warnings, cautions and notes must be observed, the customer should not assume that all safety measures are indicted or that other measures may not be required.

## **Prototype Sample Disclaimer**

The Customer acknowledges the following limitations of the prototype samples:

- (1) Prototype samples are manufactured from preliminary designs and manufacturing processes, may not represent final designs, have not been released for commercial use and are not subject to the same quality control procedures applicable to released products;
- (2) Prototype samples are not qualified parts and are provided as-is by KEMET Electronics Corporation, which specifically disclaims any and all warranties and guarantees, explicit or implied, including without limitation the warranties of merchantability and fitness for a particular purpose or use;
- (3) Prototype samples are not intended for commercial use, are provided for engineering evaluation only and are not recommended for use in the Customer's production line; and
- (4) The Customer assumes the risk of any and all uses that the Customer makes of the prototype samples.

# **Prototype Copyright Notice**

COPYRIGHT KEMET ELECTRONICS CORPORATION 2013, all rights reserved