


Bright LED Module SKU: DFR0438



Bright LED Module SKU: DFR0438

Contents

- 1 Introduction
- 2 Specification
- 3 Board Overview
- 4 Tutorial
 - 4.1 Requirements
 - 4.2 Connection Diagram
 - 4.3 Sample Code
 - 4.4 Result

Introduction

The Bright LED module is designed for some special application. It's using a very bright LED component as its light source. Compatible with DFRobot gravity 3-Pin interface, plug and play. What you need is just a digital signal, you can drive it directly. Besides, the LED is so bright that do not look directly at the light.

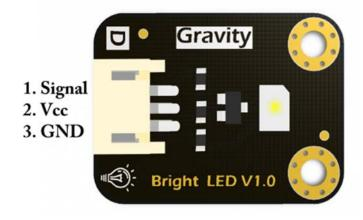
Specification

Operating Voltage: 5VDC

Opearting Current: 20mA (Max)

• Dimension: 30*22(mm)/1.18*0.86 (in)

Board Overview



Tutorial

Requirements

Hardware

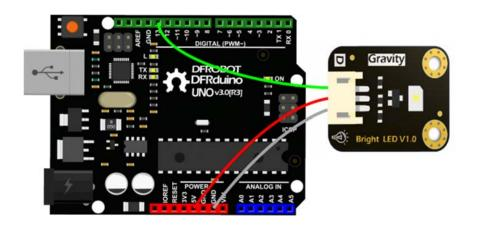
UNO x1 Bright LED Module x1

Some wires

Software

Arduino IDE Click to Download Arduino IDE from Arduino®

https://www.arduino.cc/en/Main/SoftwareConnection Diagram



Sample Code

Result

This simple sample code will turn on and off this LED module every one second. And the brightness is depend on the voltage it gets from Arduino. (Maximum is 5V.)

For any question/advice/cool idea to share, please visit **DFRobot Forum**.