

MODEL: CMS-160918-30-SP | DESCRIPTION: SPEAKER

FEATURES

- micro-speaker
- small footprint
- spring leads



RoHS

SPECIFICATIONS

parameter	conditions/description	min	typ	max	units
input power	maximum power: IEC-60268-5, filter 60s on/120s off, 10 cycles at room temp in 1 cc closed box 0.7		1.0	W	
impedance	at 2.0 kHz, 1.0 V	6.8	8.0	9.2	Ω
resonant frequency (Fo)	at 1.0 V 400 at 1.0 V in 1 cc closed box 688		500 860	600 1,032	Hz Hz
frequency response	output SPL ±10 dB	Fo		20,000	Hz
sound pressure level	at 0.7 W, 0.1 m ave, at 2.0 kHz in 1 cc closed box	84.5	87.5	90.5	dB
distortion	at 1.0 kHz, 0.7 W			10	%
buzz, rattle, etc.	must be normal at sine wave between Fo ~ 20 kHz in 1 cc closed box		2.37		V
polarity	cone will move forward with positive dc current to "+" terminal				
dimensions	16.0 x 9.0 x 3.5				mm
magnet	Nd-Fe-B				
material	РРА				
cone material	mylar				
terminal	spring contact				
weight			1.2		g
operating temperature		-40		60	°C
storage temperature		-40		85	°C
RoHS	2011/65/EU				

Notes:

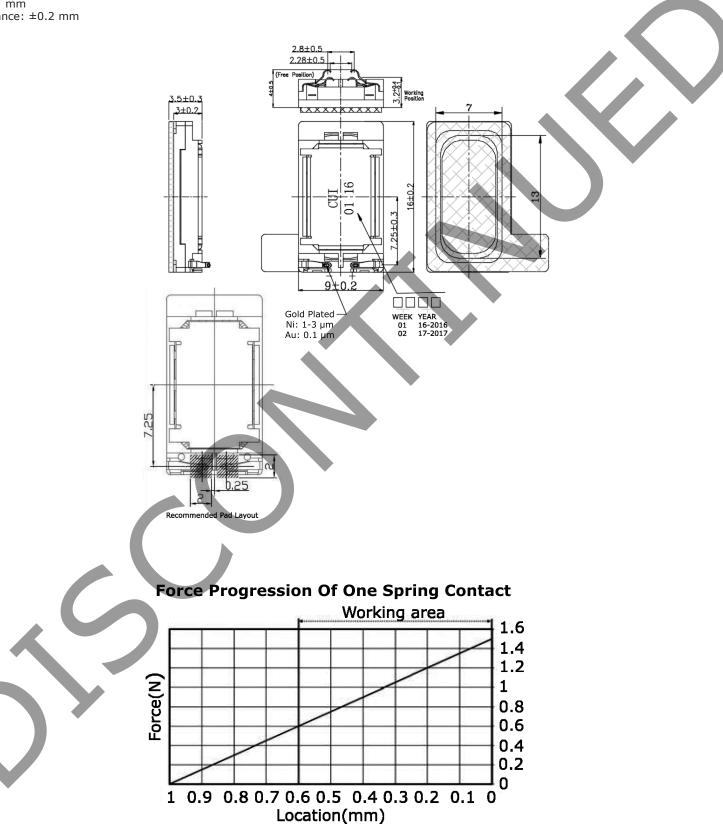
.....

All specifications measured at 5~35°C, humidity at 45~85%, under 86~106 kPa pressure, unless otherwise noted.

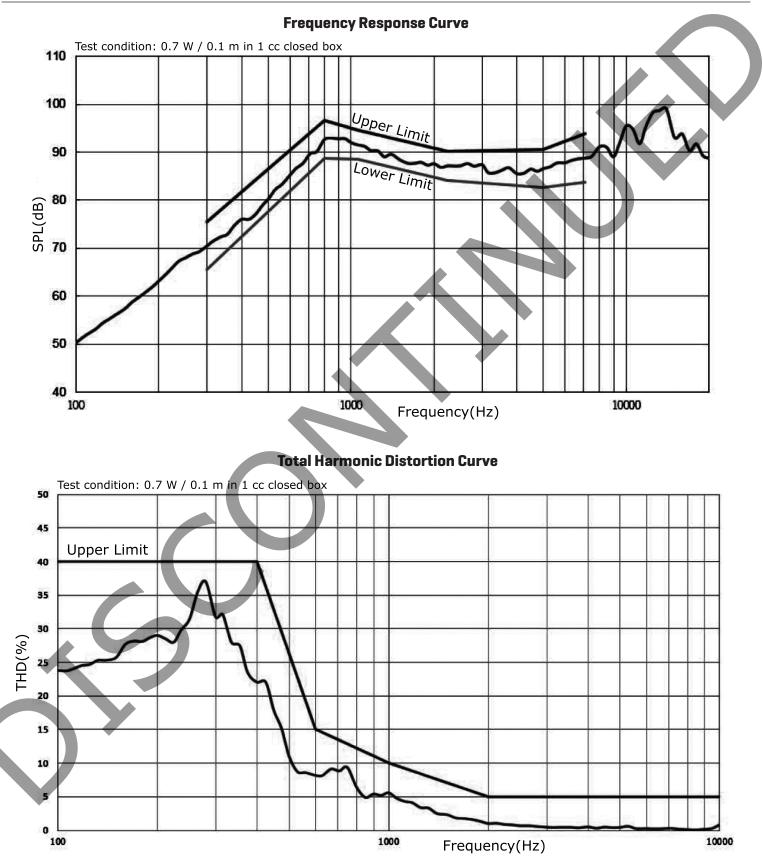
.....

MECHANICAL DRAWING

units: mm tolerance: ±0.2 mm



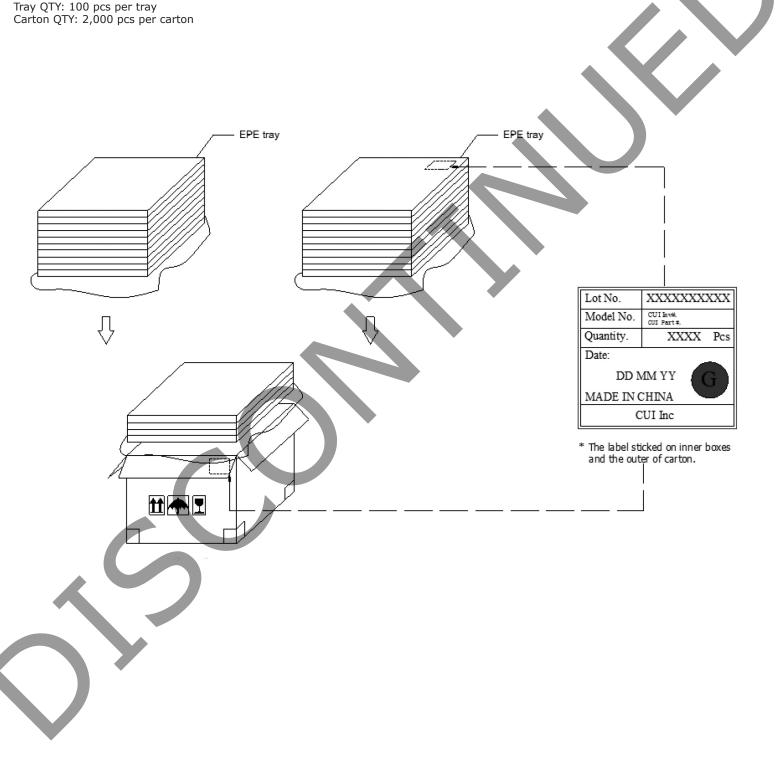
RESPONSE CURVES



PACKAGING

units: mm

Tray Size: 360 x 225 x 9 mm Carton Size: 375 x 240 x 260 mm Tray QTY: 100 pcs per tray Carton QTY: 2,000 pcs per carton



.....

.....

REVISION HISTORY

rev.		description		date
1.0	L	initial release		10/13/2016
	The revision history provid	ded is for informational purpos	ses only and is believed to be a	curate.
CI	2			

CUI offers a one (1) year limited warranty. Complete warranty information is listed on our website.

CUI reserves the right to make changes to the product at any time without notice. Information provided by CUI is believed to be accurate and reliable. However, no responsibility is assumed by CUI for its use, nor for any infringements of patents or other rights of third parties which may result from its use.

CUI products are not authorized or warranted for use as critical components in equipment that requires an extremely high level of reliability. A critical component is any component of a life support device or system whose failure to perform can be reasonably expected to cause the failure of the life support device or system, or to affect its safety or effectiveness.