Features/Benefits

- Tiny size saves space
- 10 and 16 position models available
- ESD clip available on select models
- Snap-in front mount saves assembly time

Typical Applications

- Computer peripherals
- Test equipment
- Instrumentation



Specifications

CONTACT RATING: CARRY: 1 AMP continuous. SWITCH: 0.4 VA max., 100 mA max., 28 V DC max. OPERATING VOLTAGE: 50 mV to 28 V DC. ELECTRICAL LIFE: 1,000,000 actuations. CONTACT RESISTANCE: Below 300 m Ω typ. @ 2-4 V DC, 100 mA. INSULATION RESISTANCE: 10⁹ Ω min. (dry). DIELECTRIC STRENGTH: 500 Vrms min. @ sea level between common terminal and any output. OPERATING TEMPERATURE: -10°C to 65°C.

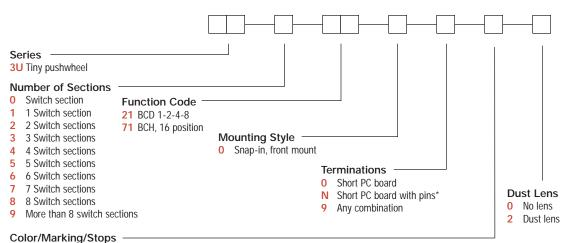
Materials

HOUSING: Polyester (UL 94V-0). PUSHWHEEL: Polycarbonate. PUSHBUTTON: Polyester (UL 94V-0). ROTOR CONTACTS: Gold over nickel over copper alloy. STATOR CONTACTS: Hard gold over nickel over copper on epoxy fiberglass. NOTE: Specifications and materials listed above are for switches with standard options. For information on specific and custom switches, consult Customer Service Center.

Note: All models listed are RoHS compliant. See Technical Data section of this catalog for RoHS compliant and compatible definitions and specifications.

Build-A-Switch

To order, simply select desired option from each category and place in the appropriate box. Available options are shown and described on pages N–4 thru N–6. For additional options not shown in catalog, consult Customer Service Center. Consult factory for illumination availability.



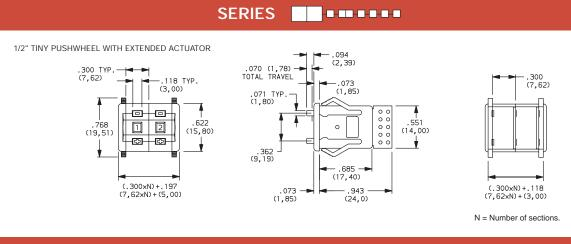
0 Matte black housing, gloss black wheel, extended actuator, white vertical characters, black pushbutton, no stops

- 9 Combination of body colors, wheel colors, marking and/or stops
- A Matte black housing, gloss black wheel, extended actuator, white horizontal characters, black pushbutton, no stops
- C Matte black housing, gloss black wheel, recessed actuator, white vertical characters, black pushbutton, no stops
- E Matte black housing, gloss black wheel, recessed actuator, white horizontal characters, black pushbutton, no stops

* Note: Termination option N (RoHS compliant) replaces termination option 3 (non-RoHS compliant).



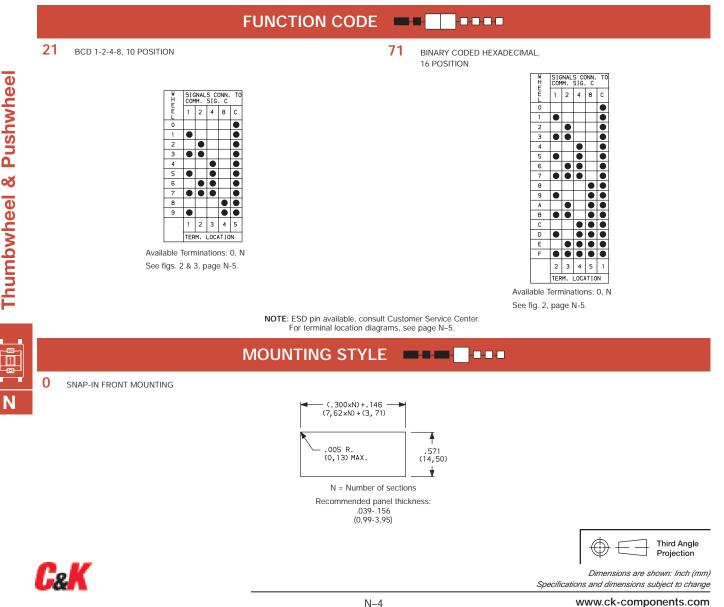
3U



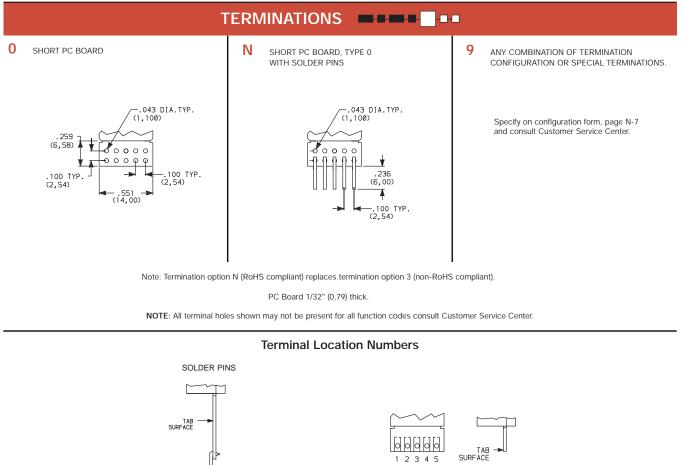
NUMBER OF SECTIONS

- 0 Switch section only, no endplates.
- 1-8 Number of switch sections in assembly, includes endplates.
- 9 More than 8 switch sections, specify on CONFIGURATION FORM, page N-7 and consult Customer Service Center.

NOTE: Endplates and blank sections available separately, see page N-6.



Ν



NOTE: See function codes, page N-4 for signal locations.

COLOR/MARKING/STOPS

Fig. 2

.118 TYP

(3,00)

r-0--0-h

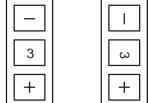
2

0 MATTE BLACK HOUSING (Gloss black wheel with extended actuator, white vertical characters, black pushbuttons, no stops.)

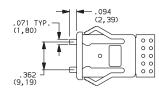
.030 SQ. (0,76)

Fig. 1

- 9 SPECIAL COLORS, MARKINGS FOR HOUSING OR WHEEL, STOPS (Specify on CONFIGURATION FORM, page N-7 and consult Customer Service Center.)
- Α MATTE BLACK HOUSING (Gloss black wheel with white horizontal characters, extended actuator, black pushbuttons, no stops.)
- С MATTE BLACK HOUSING (Gloss black wheel with white vertical characters, recessed actuator, black pushbuttons, no stops.)
- Ε MATTE BLACK HOUSING (Gloss black wheel with white horizontal characters, recessed actuator, black pushbuttons, no stops.)



-.118 TYP. (3,00) 1 2 - cal - cal-



Extended Actuator



Vertical Characters Horizontal Characters .035 (0,89) .071 TYP (1,80) 2Mg 0 .362 .028

Recessed Actuator



Ν



Dimensions are shown: Inch (mm) Specifications and dimensions subject to change

.073 (1,85)

Third Angle Projection

DUST LENS

0 NO LENS

2 DUST LENS (Protects character face of the wheel from abrasion and dust.)

AVAILABLE HARDWARE

Blank section, .302 THK. (Replaces active section.)



PART NO. 123B02000 BLACK End plates





RIGHT-with pin

PART NO. 113B02000 LEFT-BLACK

114B02000 RIGHT-BLACK

One left and one right piece required for complete assembly.



Dimensions are shown: Inch (mm) Specifications and dimensions subject to change



Configuration Form														C&K F	
GRAY SHADED AREAS TO BE FILLED IN BY CATALOG PART NO.								C&K PART NUMBER							ART N
3 U									-						C&K PART NUMBER
COMPANY NAME]							USTO) MER		
ADDRESS											PRINT REVISION:				
CUSTOMER CONTACT															
ORIGINATED BY SALES REP															
PUSHWHEEL SECTIONS	NO. OF SEC.	CC	/MAR ILL	ODE- TERMINATIONS- RKING/STOPS/SEAL- LUMINATION IN APPROPRIATE BOXES. FUNCTION LANK SECTIONS (SEE PAGE M-4).					DE	SCR	IBE IN	APPR	OPRIA	TE ROW	
	1	3 U	-		_										
	2	3 U	_												
	3	3 U	_												
	4	3 U	_												
	5	3 U	_												
	6	3 U	_												
	7	3 U	_												
	8	3 U	_												
	9	3 U	_												
	10	3 U	_												
	11	3 U	_		_										
QUALITY CONTROL INSTRUCTIONS								PRODUCTION APPROVAL DATE							TE
							Q.C. APPROVAL					DA	TE		
								RE	V.	IN	IITIA	ALS		DA	TE
FOR SWITCHES WITH MORE THAN 11	SECTIONS				SHEET	S.									
FOR SWITCHES WITH MORE THAN 11 SECTIONS, CONTINUE ON ADDITIONAL SHEETS. SPECIAL INSTRUCTIONS OR SPECIFICATIONS:															

Thumbwheel & Pushwheel

Ν



Dimensions are shown: Inch (mm) Specifications and dimensions subject to change