

### SMP4-SBC-YG

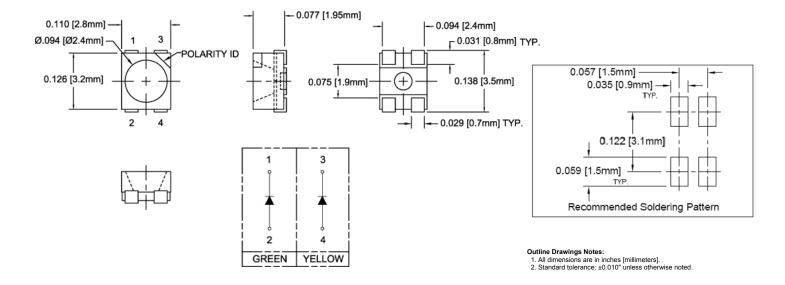
- Industry Standard PLCC4 Footprint
- 2 Super Bright Chips in One Low Profile Package
- High Luminous Intensity
- Wide Viewing Angle
- ♦ High Power Efficiency



Bivar SMP4 Super Bright Bi-Color LED combines two chips in a single package and is offered in an industry standard PLCC4 footprint. The SMP4 LED has a water clear lens for high luminous intensity and wide viewing angle making them ideal for outdoor illumination applications where higher ambient lighting conditions exist. The robust package is ideal for harsh working environments and can be clustered in LED arrays for maximum illumination. Low power consumption and excellent long life reliability are suitable for battery powered equipment. Bivar SMP4 LED is packaged in standard tape and reels for pick and place assemblies.

Part Number	Material	Emitted Color	Lumen Typ. mcd	Lens Color	Viewing Angle
SMP4-SBC-YG	AlGaInP	Yellow	180	Water Clear	120°
SIVIP4-SBC-YG	AlGaInP	Green	115	vvalei Cleai	

#### **Outline Dimensions**









CAUTION: LOOKING DIRECTLY AT LED WITHOUT SHIELDED EYES MAY CAUSE DAMAGE TO RETINA.



### **Absolute Maximum Ratings**

 $T_A = 25^{\circ}C$  unless otherwise noted

Power Dissipation	72 mW
Continuous Forward Current	30 mA
Peak Forward Current <sup>1</sup>	100 mA
Reverse Voltage	5 V
Electrostatic Discharge Classification (HBM)	2000 V
Derating Linear From 25°C	0.4 mA/°C
Operating Temperature Range	-40 ~ +85°C
Storage Temperature Range	-40 ~ +100°C
Soldering Temperature <sup>2</sup>	260°C

Notes: 1. 10% Duty Cycle, Pulse Width ≤ 0.1 msec.

2. Solder time less than 5 seconds at temperature extreme.

### **Electrical Characteristics**

 $T_A = 25$ °C &  $I_F = 20$  mA unless otherwise noted

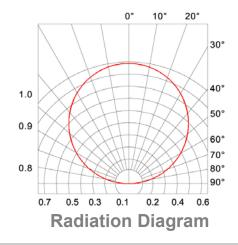
Emitting Color	Forward Voltage (V) <sup>1</sup>		Recommend Reverse Current (µA V <sub>R</sub> =5V		Dominant Wavelength (nm) <sup>2</sup>	Luminous Intensity (mcd) <sup>3</sup>		Viewing Angle 2 Θ ½ (deg)
	TYP	MAX	TYP	MAX	TYP	MIN	TYP	TYP
Yellow	1.9	2.4	20	10	591	115	180	120
Green	1.9	2.4	20	10	574	57	115	120

Notes: 1. Tolerance of Forward Voltage: ±0.05V.

- 2. Tolerance of Dominant Wavelength: ±0.1nm.
- 3. Tolerance of Luminous Intensity: ±15%.

### **Directivity Radiation**

 $T_A = 25^{\circ}C$  unless otherwise noted





## Typical Electrical / Optical Characteristics Curves

 $T_A = 25$ °C unless otherwise noted

Relative Spectrum Emission  $I_{rel} = f(I)$ ,  $T_A = 25$ °C ,  $I_F = 20$  mA V(I) = Standard eye response curve

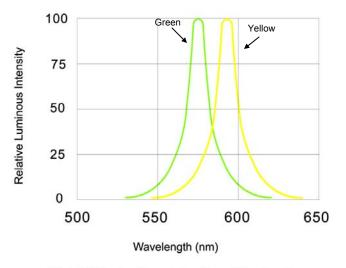


Fig.1 Relative Luminous Intensity vs. Wavelength

Forward Current  $I_F = f(V_F)$  $T_A = 25$ °C

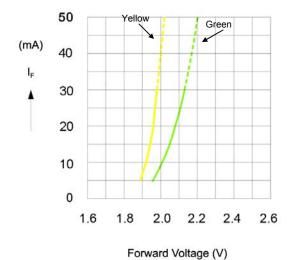


Fig.2 Forward Current vs. Forward Voltage

Relative Luminous Intensity  $I_v/I_v$  (20 mA) = f ( $I_F$ )  $T_A = 25$ °C

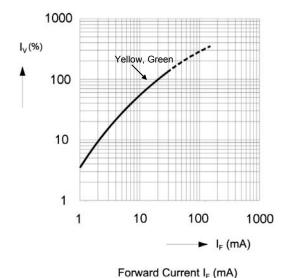


Fig.3 Relative Luminous Intensity vs. Forward Current

Ambient Temperature vs. Allowable Forward Current

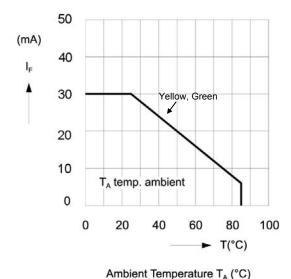
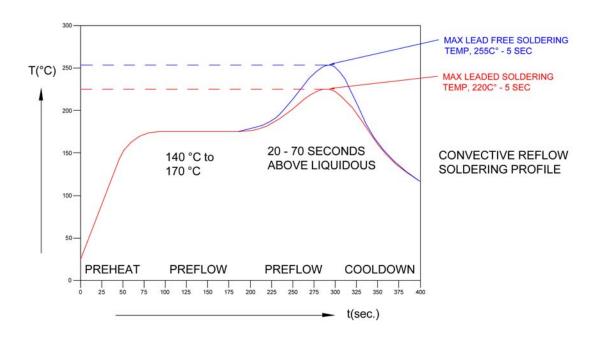


Fig.4 Forward Current vs. Ambient Temperature

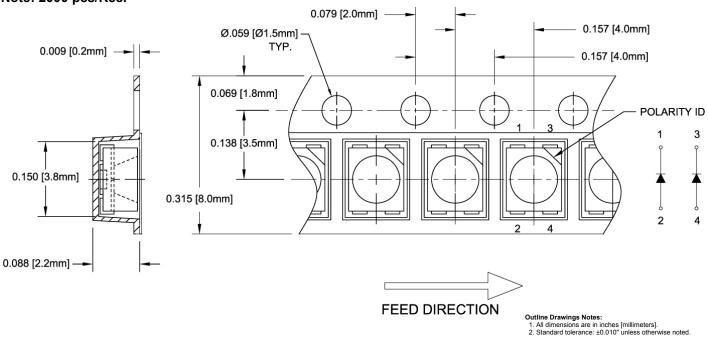


### **Recommended Soldering Conditions**

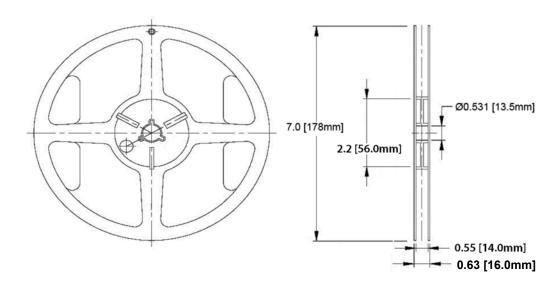


# Tape and Reel Dimensions

Note: 2000 pcs/Reel







#### **Outline Drawings Notes:**

1. All dimensions are in inches [millimeters].

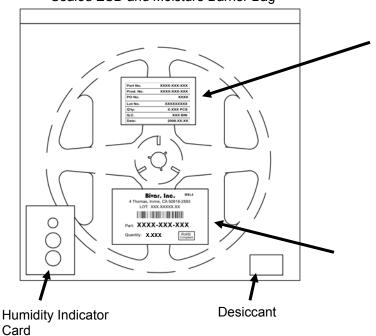
2. Standard tolerance unless otherwise noted: X.XXX ± 0.010"

X.X ± 0.1"

### **Packaging and Labeling Plan**

Note: 1 Reel / Bag

#### Sealed ESD and Moisture Barrier Bag



Part No.	XXXX-XXX-XXX			
Prod. No.	xxxx-xxx-xxx			
PO No.	xxxx			
Lot No.	XXXXXXXX			
Q'ty:	X.XXX PCS			
Q.C.	XXX BIN			
Date:	2008.XX.XX			

Internal Quality Control Label

#### MSL4 Bivar. Inc.

4 Thomas, Irvine, CA 92618-2593 LOT: XXX.XXXXXXXX



Part: XXXX-XXX

Quantity: X,XXX

RoHS Compliant

Bivar Standard Packaging Label