ZP8D-24RM-LR Industrial Long Range 868 MHz Radio Modem

✓ RS-232/422/485 Wire Replacement
✓ Serial Data Rates up to 230.4 Kbps
✓ Modbus ASCII/RTU
✓ Long Range
✓ Adjustable Transmitter Power
✓ Wide Operating Temperature


✓ 10 – 48 VDC or 18 – 30 VAC Operation

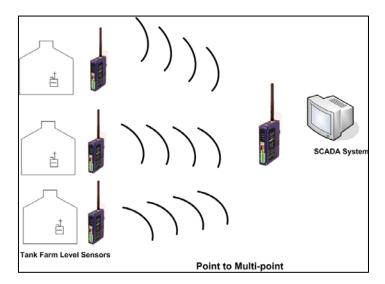
Ideally suited for applications in which running cable is either to expensive or not practical. If you need to get a serial signal across a river, highway, or just to the other end of your warehouse Zlinx ™ Radio Modems can do the job easier, faster, and less expensive than running cable. Easy plug-andplay setup saves installation time. Since they are Modbus compatible, no external converters are required.

Setting up and programming the modem is easy with the Zlinx[™] Manager software. The software covers everything from basic to advanced settings and firmware updates.

- Long Range
- Industrial Grade DIN Mount Case
- European SRD G3 868 MHz Band
- Wide Operating Temperature, -40 to 85 C
- FSK Modulation
- LED Signal Strength Display
- Compact Omni Directional Antenna Included
- Software Adjustable Transmitter Output
- Point to point or point to multi-point operation







B&B ELECTRONICS



1

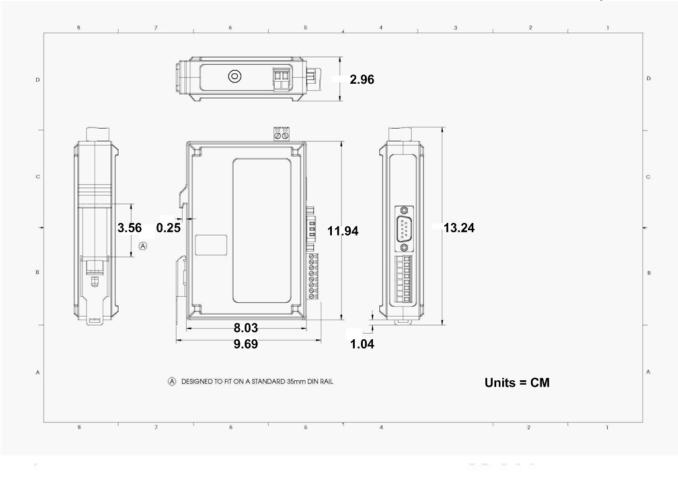
RS-232 Connector Signals Connector


RS-232	·
Connector	DB9 F, DCE
Signals	TD, RD, RTS, CTS, GND
Connector	Removable Terminal Block
Signals	TD, RD, GND
RS-422	
Connector	Removable Terminal Block
Signals	TDA(-), TDB(+), RDA(-), RDB(+), GND
Termination	120 Ohm, DIP Switch Selectable
RS-485	
Connector	Removable Terminal Block
Signals	TDA(-), TDB(+), RDA(-), RDB(+), GND
Modes	2 or 4 Wire
SD Control	Bit wise enabled
Termination	120 Ohm, DIP Switch Selectable
Serial Data	
Baud	1200 to 230.4
Data bits	7, 8
Parity	None, even, odd, mark, space
Stop bit	1, 2
Link Failure Output	·, -
Connector	Removable Terminal Block
Туре	Open Collector (PNP), Dry Contact
Current	40 mA
Industrial Bus	
	Modbus ASCII/RTU Compatible
Power	
Connector	Removable Terminal Block
Voltage	10 to 48 VDC or 18 to 30 VAC
Power Consumption	6.0W Maximum
Source	External – Power supply is not included
Terminal Blocks	
Wire Size	28 to 16 AWG
Torque	0.2 Nm (Newton-Meters)
LED Indicators	· · · · ·
Power (RED)	ON = Power Applied, OFF = No Power
RSSI / Signal Level	GEEEN = Strong
J	Yellow = Adequate
	Red = Weak
Wireless Data	GREEN – Flashes with data
Enclosure	
Material	Plastic
IP Rating	30
Dimensions	3.05 x 8.38 x 11.94 cm (without antenna)
Mounting	35 mm DIN Rail, Panel mount adapter is
	available, see ordering information
Environmental	, , , , , , , , , , , , , , , , , , , ,
Intended use	Indoor outdoor within an enclosure
Op Temperature	-40 to 85 C
Storage Temp	-40 to 85 C
Op Humidity	10 to 95% Non-condensing
MTBF	172981 hours
MTBF Calc Method	Parts Count Reliability Prediction
Agency Approvals	·
CE	Declaration of Conformity available
	For download
RoHS	Yes

Specifications

Radio Frequency	
Standard	Proprietary RF
Range	Range depends on various conditions Ranges up to 40 km are possible
Frequency Band	869.4 to 869.65 (868) MHz
Transmitter Power	1mW, 23mW, 100mW, 158mW, 316mW
Receiver Sensitivity	-112dBm @ 24Kbps
RF Data Rate	24 Kbps
Duty Cycle	10% hourly duty cycle restriction
Included Antenna	22.014
Connector	RP-SMA
Gain	3 dBi
Horizontal Beam	360 degrees
Impedance VSWR	50 Ohm < 2.0
Length	< 2.0 21.9 cm
Polarization	Vertical
Other	Articulated to allowing it to be used
Othor	vertically, at a right angle, or any angle
	in between
Security	
Number of Channels	Single Channel
Addressing	PAN ID, 64-bit addresses
Encryption	128 bit AES
Software	
Programming	Zlinx Manager Software on CD
OS	Windows 2000, 2003 Server, XP, and and Vista
Features	AT Command
i eatures	Terminal Emulation
	RSSI Signal Range Test
	Modem Emulation
Ordering Information	
ZP8D-24RM-LR	868 MHz Long Range Radio Modem
RM-LR824-KIT	868 MHz Radio Modem Kit
	Includes two radio modems, two
	30W, 24V, DIN Rail Power Supplies,
	and one 6 foot serial cable for
Dowor Supply	programming. An external power supply is required
Power Supply	but not included. Model DR-30-24
	(30W, 24V, DIN Mount) should work
	in most applications.
DRPM25	Panel Mount Adapter
High Gain Antennas	B&B Electronics has a full line of
	optional high gain antennas
Replacement Items	
ZP9D-ANT1	Replacement antenna
ZP9D-DIN1	Replacement DIN clip and spring
ZP9D-TB1	Replacement terminal block and DIP
	Switch cover









PRODUCT INFORMATION

B&B ELECTRONICS