CXA20 Series



Single and dual output

DC-DC CONVERTERS

20 W DC-DC Converters

- 4:1 input voltage range
- No minimum load on singles
- 6 A on 3.3 V output (@ 48 Vin) at 50 °C in still air
- Wide operating temperature with overtemperature protection
- ±10% output voltage trim
- Remote On/Off control
- Overvoltage protection
- Available RoHS complaint

The CXA20 is a new 20 W addition to the CXA family of open-frame, isolated, dc-dc converters. The five model series features a 4:1 input voltage range of 18 Vdc to 75 Vdc, making it suitable for a wide variety of communications and distributed power applications. With its 2.0 x 1.6 inch industry standard footprint, the CXA20 provides an easy upgrade option for new and existing Artesyn customers seeking a high-performance, cost-effective power supply. The CXA20 is available in output voltages of 3.3 V, 5 V, 12 V, ±5 V and ±12 V. The 3.3 V version delivering up to 6 A is fully rated to 20 W. Typical efficiency for the CXA20 is 83%. The CXA20 offers remote ON/OFF as well as overvoltage, overtemperature and short circuit protection features.

All specifications are typical at nominal input, full load at 25 °C unless otherwise stated













2 YEAR WARRANTY

SPECIFICATIONS

OUTPUT SPECIFICATIONS

OUT OF CITCHIOATIC			
Voltage accuracy		±1.0%	
Line regulation (LL to HL)	Singles/dual positive Dual negatives	±0.1% ±0.1%	
Load regulation (not incl. cross reg.)	Full load to minimur S3V3 Singles/dual positive Dual negatives	±0.2%	
Minimum load	Singles Duals (for imbalance	None 10%	
Ripple and noise 20 MHz bandwidth	S3V3, S05, D05 S12, D12 All models	75 mV pk-pk max. 100 mV pk-pk max. 20 mV rms max.	
Temperature coefficient		±0.02%/°C	
Overvoltage protection	See Application Note 107		
Short circuit protection Short <20 mΩ	Hiccup	Continuous automatic recovery	
Transient response	25% load step	±2.0% max. dev., 300 µs recovery to ithin total error band	
Load cross regulation (See Note 1)	10% load to full load either output	d, ±7.0%	

INPUT SPECIFICATIONS

Input voltage range	48 Vin nominal	18-75 Vdc
Input fuse	HRC recommended	2.0 A
Max. input rise and fall time	48 V ETS300-132	5 V/ms
UVLO turn ON voltage UVLO turn OFF voltage	(See Note 4) (See Note 4)	92% 86%

Remote ON/OFF Logic compatibility

CMOS/TTL/Open Collector Open circuit or >2 Vdc <1.2 Vdc

EMC CHARACTERISTICS

ETS 300 386-1 table 5	
Conducted emissions	EN55022, ext. cap. (Note 5) Level A
	EN55022, external filter, Level B
	VDE0878, 48V models
Radiated emissions	EN55022-B See App. Note 107
Immunity:	
ESD air	EN61000-4-2 8 kV (NP), 15 kV (RP)
ESD contact	EN61000-4-2 6 kV (NP), 8 kV (RP)
EFT DC power	EN61000-4-4 2 kV (NP), 4 kV (LFS)
EFT signal	EN61000-4-4 1 kV (NP), 2 kV (LFS)
Radiated field enclosure	EN61000-4-3 10 V/m (NP)
Surges indoor signal	EN61000-4-5 500 V (RP)
Conducted (dc power) Conducted (signal)	EN61000-4-6 10 V (NP) EN61000-4-6 10 V (NP)
Input transients	ETS 300 132-2, ETR 283
input transients	L13 300 132-2, L1n 203

GENERAL SPECIFICATIONS

Efficiency			See table
Overtemp. shutdown			120 °C
Isolation voltage	Input/output tes	t voltage	1500 Vdc
Switching frequency	Fixed		400 kHz
Approvals and standards (See Notes 6,7,8)	l	L1950 File	EN60950 No. E136005
Material flammability			UL94V-0
Weight		:	26 g (0.92 oz)
MTBF (Representative model 48\$05.1 @ 48 Vin)	MIL-HDBK-217 Parts stress me Ground Benian	hod	85,000 hours

ENVIRONMENTAL SPECIFICATIONS

Thermal performance	Operating ambient temperature Non-operating	-40 °C to +60 °C, (See Note 9) -55 °C to +125 °C
ETS 300 019-2-3	Classes	s T3.1, 3.2, 3.3, 3.5
Air temperature	Low: IEC 68-2-1 High: IEC 68-2-2 Change: IEC 68-2-14	-40 °C +60 °C -40 °C to +60 °C
Relative humidity	IEC 68-2-56 IEC 68-2-30	10% to 100% RH Condensation

File Name: cxa20.pdf Rev (02): 09 Dec 2005

CXA20 Series



Single and dual output

DC-DC CONVERTERS 20 W DC-DC Converters

ว

For the most current data and application support visit www.artesyn.com/powergroup/products.htm

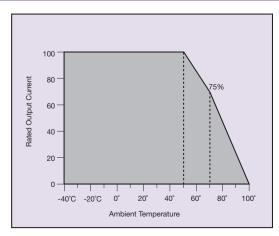
INPUT VOLTAGE	OUTPUT VOLTAGE	OVERVOLTAGE PROTECTION (2,3)	OUTPUT CURRENT (MAX.)	TYPICAL EFFICIENCY	MODEL NUMBER (10,11)
18-75 Vdc	3.3 V	3.7 V	6 A	80%	CXA20-48S3V3J
18-75 Vdc	5 V	6.67 V	4 A	83%	CXA20-48S05J
18-75 Vdc	12 V	14.25 V	1.66 A	83%	CXA20-48S12J
18-75 Vdc	±5 V	6.67 V	2 A ea.	84%	CXA20-48D05J
18-75 Vdc	±12 V	14.25 V	0.83 A ea.	84%	CXA20-48D12J

Notes

- 1 Negative output voltage deviation when either load is changed.
- 2 For TVS/Zener specifications please see Application Note 107.
- 3 On dual output models, OVP protection is on positive outputs only.
- 4 With respect to minimum input voltage.
- 5 With one external 4 µF capacitor across the input.
- 6 Unit provides basic insulation up to the 75 Vdc maximum input voltage.
- 7 Maximum continuous output power not to exceed 20 Watts.
- 8 User must provide 2 A HRC (recommended) in line fuse in order to comply with safety approvals.
- 9 Download Application Note 107 and the full data sheet from our website.
- 10 The 'J' suffix indicates that these parts are Pb-free (RoHS 6/6) compliant. TSE RoHS 5/6 (non Pb-free) compliant versions may be available on special request, please contact your local sales representative for details.
- 11 NOTICE: Some models do not support all options. Please contact your local Artesyn representative or use the on-line model number search tool at http://www.artesyn.com/powergroup/products.htm to find a suitable alternative

PIN CONNECTIONS			
PIN NUMBER	SINGLE OUTPUT	DUAL OUTPUT	
1	+ Input	+ Input	
2	– Input	- Input	
3	No Pin	No Pin	
4	Remote On/Off	Remote On/Off	
5	No Pin	+ Output	
6	+ Output	Common	
7	- Output	- Output	
8	Trim	Trim	

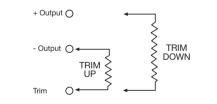
MODEL	FULL Vin RANGE	Vin <60 Vdc
48S3V3J	50 °C	50 °C
48S05J	55 °C	60 °C
48S12J	50 °C	55 °C
48D05J	55 °C	60 °C
48D12J	50 °C	60 °C



Derating Curve Output Current vs Temperature S3V3J Natural Convection (<0.1 m/s airflow)

EXTERNAL OUTPUT TRIMMING

All models can be externally trimmed by $\pm 10\%$ using either method shown below. See Application Note 107 for details.



CAUTION: Hazardous internal voltages and high temperatures. Ensure that unit is not user accessible.

International Safety Standard Approvals



UL/cUL CAN/CSA 22.2 No. 60950-00 : UL 60950 File No. E174104



VDE Certificate No.112836. File No. 10401-3336-0154 CB Report and Certificate to IEC60950, Licence No. 121914





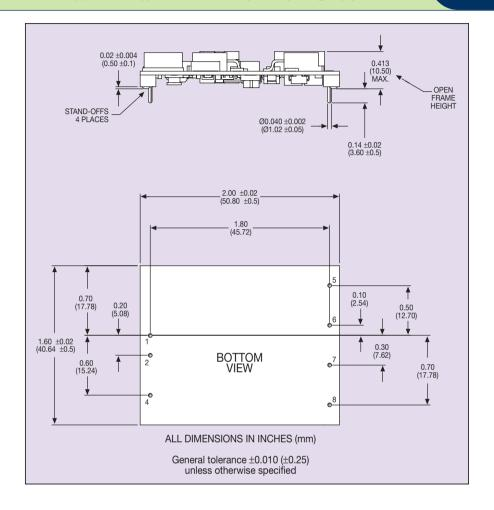
Single and dual output

DC-DC CONVERTERS

20 W DC-DC Converters

2

For the most current data and application support visit www.artesyn.com/powerqroup/products.htm



Datasheet © Artesyn Technologies® 2005

The information and specifications contained in this datasheet are believed to be correct at time of publication. However, Artesyn Technologies accepts no responsibility for consequences arising from printing errors or inaccuracies. Specifications are subject to change without notice. No rights under any patent accompany the sale of any such product(s) or information contained herein.

Please consult our website for the following items:

Application Note

Longform Data Sheet

www.artesyn.com