

Series X55X High-Temperature Universal Zero-Insertion-Force DIP Test Socket

FEATURES


- Universal Test Socket accepts devices on 0.300 to 0.600 [7.62 to 15.24] centers
- All pin count sockets go into PCB with either 0.300 or 0.600 [7.62 or 15.24] centers
- Contacts are normally closed to eliminate dependence on plastic to sustain contact
- Socket handle can be configured with closed contacts (on) when in the UP or DOWN
 position, and can be mounted on either the right or left side
- Sockets can be soldered into PCBs. Socket fits into Aries Test Socket Receptacle on Data Sheet 10003

GENERAL SPECIFICATIONS

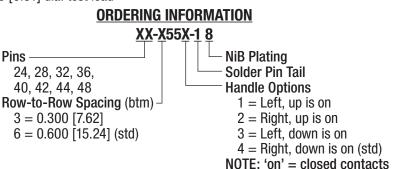
- SOCKET BODY: natural UL 94V-0 glass-filled Polyetheretherketone (PEEK)
- HANDLE: Stainless Steel
- CONTACTS: BeNi 360, 1/2-hard
- CONTACT PLATING: 50µ [1.27µ] NiB
- CONTACT CURRENT RATING: 1 amp
- OPERATING TEMPERATURE: -67°F [-55°C] min.; 482°F [250°C] max.
- RETENTION FORCE (closed): 55g/pin based on a 0.020 [0.51] dia. test lead
- INSULATION RESISTANCE: 1000 m Ω min.
- DIELECTRIC WITHSTANDING VOLTAGE: 1000 VAC
- LIFE CYCLE: 25,000 to 50,000 cycles
- ACCEPTS LEADS: 0.015-0.045 [0.38-1.14] wide, 0.110-0.280 [2.79-7.11] long

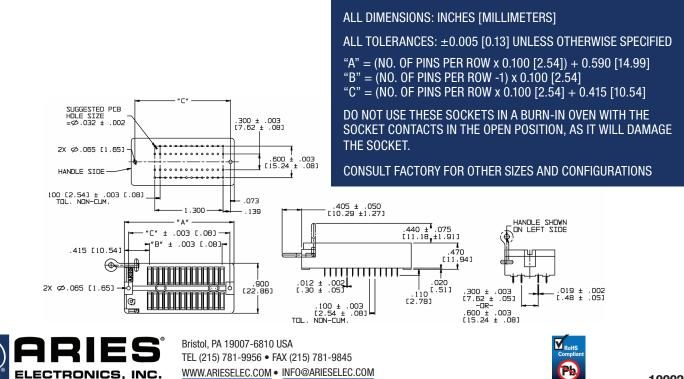
MOUNTING CONSIDERATIONS

• See Socket Footprint below



CUSTOMIZATION: In addition to the standard products shown on this page, Aries specializes in custom design and production. Special materials, platings, sizes, and configurations can be furnished, depending on the quantity. **NOTE:** Aries reserves the right to change product general specifications without notice.





PRINTOUTS OF THIS DOCUMENT MAY BE OUT OF DATE AND SHOULD BE CONSIDERED UNCONTROLLED

10002 Rev. AC