NOTES:

I. MATERIALS AND FINISHES:

SMA BODY & COUPLING NUT - BRASS, NICKEL PLATING

AMMC BODY CONTACT -- STAINLESS STEEL, PASSIVATED - BERYLLIUM COPPER, GOLD PLATING

INSULATOR -- PTFE

2. ELECTRICAL:

A. IMPEDANCE : 50 OHM, NOMINAL B. FREQUENCY RANGE : DC - 6.0 GHz C. VSWR : I.I50 MAX.

3. MECHANICAL:

A. DURABILITY: 30 CYCLES MIN. B. TEMPERATURE RANGE: -65° C TO +165° C

4. PACKAGING:

A. QUANTITY: SINGLE PACK B. MARKING: AMPHENOL RF

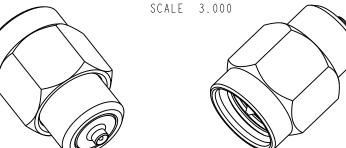
242290 DATE CODE"

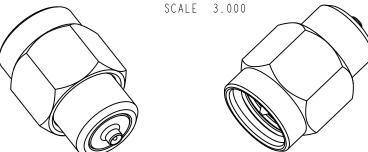


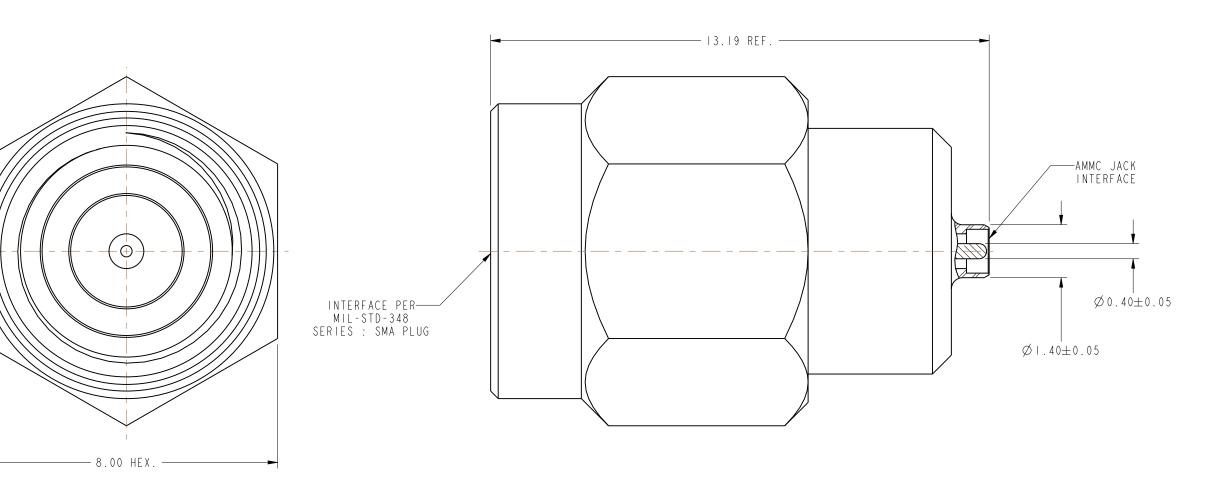
REVISIONS REV DESCRIPTION DATE ECO RELEASE TO MFG. 16-Dec-14 2847

APPR

BCG







CUSTOMER OUTLINE DRAWING

ALL OTHER SHEETS ARE FOR INTERNAL USE ONLY

UNLESS OTHERWISE SPECIFIED, DIMENSIONS ARE IN METRIC AND TOLERANCES ARE: <0.5mm 0.5 - 6mm 6 - 30mm 30 - 120mm ANGLES ± 0.05mm ±0.1mm ±0.2mm ± 0.3mm ±1°	MATERIAL	DRAWN M. DONG	DATE 02-Dec-14	TITLE - SMA PLUG TO	Amphenol RF
NOTICE - These drawings, specifications, or other data (I) are, and remain the property of Amphenol corp. (2) must be returned upon request; and (3) are confidential and not to be disclosed to any person other than those to whom they		ENGINEER B.C. GLEISSNER	DATE 02-Dec-14	AMMC (W.FL) JACK	www.amphenolrf.com
are given by Amphenol Corp. the furnishing of these drawings, specifications, or other data by Amphenol Corp., or to any other person to anyone for any purpose is not to be regarded by implication or otherwise in any manner licensing, granting	REFERENCE ARFA PN:SMAM-AMMCM2-NT5GP-50	APPROVED B.C. GLEISSNER	DATE 16-Dec-14	ADAPTER SCALE: 10.0:1.0 SHEET 3 OF 3	DRAWING NO.
rights to permitting such holder or any other person to manufacture, use or sell any product, process or design, patented or otherwise, that may in any way be related to	CONFIGURATION LEVEL: In Work	CAD FILE	10-066-14	DWG SIZE REV	TITEM NO.
or disclosed by said drawings, specifications, or other data.	FINISH	7		В А	PART NO.242290