3M VHB[™] Tapes

Technical Data

Product Description:

3MTM VHBTM Tapes provide the convenience and simplicity of a tape fastener and are ideal for use in many interior and exterior bonding applications. In many situations, they can replace rivets, spot welds, liquid adhesives and other permanent fasteners.

These 3MTM VHBTM Tapes are made with acrylic foam which is viscoelastic in nature. This gives the foam energy absorbing and stress relaxing properties which provides these tapes with their unique characteristics. The acrylic chemistry provides outstanding durability performance.

These tapes utilize a variety of specific foam, adhesive, color and release liner types to provide each product/family with specific features. These features can include adhesion to specific or a broad range of materials, conformability, high tensile strength, high shear and peel adhesion, resistance to plasticizer migration, and UL746C recognition. All 3MTM VHBTM Tapes have excellent durability and excellent solvent and moisture resistance.

Note: All 3MTM VHBTM Tapes should be thoroughly evaluated by the user under actual use conditions with intended substrates to determine whether a specific tape is fit for a particular purpose and suitable for user's method of application, especially if expected use involves extreme environmental conditions.

3MTM VHBTM Tape Products

Tape Number	Color	Thickness in. (mm)	Tape Number	Color	Thickness in. (mm)	Tape Number	Color	Thickness in. (mm)
4611	Dk Gray	0.045 (1.1)	4929	Black	0.025 (0.64)	4951	White	0.045 (1.1)
4618	White	0.025 (0.64)	4930 (F)	White	0.025 (0.64)	4952	White	0.045 (1.1)
4622	White	0.045 (1.1)	4932	White	0.025 (0.64)	4955	White	0.08 (2.0)
4624	White	0.062 (1.55)	4936 (F)	Gray	0.025 (0.64)	4956 (F)	Gray	0.062 (1.55)
4646	Dk Gray	0.025 (0.64)	4941 (F)	Gray	0.045 (1.1)	4957F	Gray	0.062 (1.55)
4655	Dk Gray	0.062 (1.55)	4943F	Gray	0.045 (1.1)	4959 (F)	White	0.012 (3.0)
4905	Clear	0.020 (0.5)	4945	White	0.045 (1.1)	4979F	Black	0.062 (1.55)
4910	Clear	0.040 (1.0)	4946	White	0.045 (1.1)	4991	Gray	0.09 (2.3)
4919F	Black	0.025 (0.64)	4947F	Black	0.045 (1.1)	5925	Black	0.025 (0.64)
4920	White	0.015 (0.4)	4949	Black	0.045 (1.1)	5952	Black	0.045 (1.1)
4926	Gray	0.015 (0.4)	4950	White	0.045 (1.1)	5962	Black	0.062 (1.55)

(F) after the product number designate that both a paper and film liner product version are available. [e.g. 4930 (paper liner) and 4930F (film liner)]

3MTM VHBTM Tapes Adhesive Types:

<u>Multi-Purpose Acrylic:</u> This adhesive bonds to a wide range of materials including metals, glass, and high and medium surface energy plastics and paints. This unique adhesive also has the ability to resist migration of plasticizers in vinyl substrates.

<u>Modified Acrylic:</u> This adhesive bonds to medium low surface energy paints and plastics, including many powder coated paints in addition to the substrates listed with the multi-purpose acrylic adhesive (except plasticized vinyl).

<u>General Purpose Acrylic:</u> This adhesive bonds to most higher surface energy substrates including metal, glass and high surface energy plastics.

<u>Low Temperature Appliable Acrylic</u>: This adhesive can make bonds down to $32^{\circ}F(0^{\circ}C)$, compared to $50^{\circ}F(10^{\circ}C)$ for most acrylic adhesives. This adhesive system bonds to most high surface energy substrates including metal, glass and high surface energy plastics.

Low Surface Energy: This high performance synthetic adhesive bonds to many lower surface energy substrates, including many plastics and power coated paints, plus smooth general purpose substrates.

3MTM VHBTM Tapes Foam Types:

<u>Conformable</u>: This foam provides high strength with the capability of conforming to the irregularities of rigid substrates, even when there might be slight mismatch.

<u>Very Conformable</u>: This foam provides the highest level of conformability while maintaining high internal strength. <u>Firm</u>: This foam provides the highest level of foam strength in the 3MTM VHBTM Tapes family.

Clear: Not technically a foam, this solid acrylic material provides excellent clarity.

3MTM VHBTM Tapes

3MTM VHBTM Tape Families:

- **4941** This family utilizes multi-purpose acrylic adhesive on both sides of conformable foam. The adhesive provides excellent adhesion to a broad range of high and medium surface energy substrates including metals, glass, and a wide variety of plastics, as well as plasticized vinyl. The conformable foam provides good contact, even with mismatched substrates. Available in gray and black.
- **5952** This family matches the modified acrylic adhesive on both sides of very conformable foam, providing adhesion to the broadest range of substrates, including most powder coated paints. Available in dark gray.
- **4950** This family has general purpose adhesive on both sides of firm type foam. This family is typically used on metal, glass and high surface energy plastic substrates. Available in white and black.
- **4945** This family has multi-purpose adhesive on both sides of firm foam. Available in white.
- **4910** This family of clear tapes is excellent for applications where clear or colorless is desired. The general purpose adhesive on both sides is suitable for high surface energy substrates.
- **4951** This family of tapes is based around the low temperature appliable acrylic adhesive system, utilized on both firm and conformable foam types. These products are suitable for high surface energy substrates. Available in white (firm foam) and gray (conformable foam).
- **4952** This family utilizes the low surface energy adhesive on a firm foam. Available in white.
- **4611** This family has a general purpose adhesive on both sides of firm foam. This family of tapes is typically used on metal substrates, and has the added feature of high temperature resistance, making it often suitable for bonding prior to high temperature paint processing. Available in dark gray.
- **4622** This family has general purpose adhesive on the face side (the side that typically would be bonded first) and multi-purpose adhesive on the liner side (the side exposed when the release liner is removed) of a conformable foam. Available in white.

	Family 🕨	49	41	5952	49	50	4945	4910	4	951	4952	4611	4622
	Color 🕨	Gray	Black	Dk Gray	White	Black	White	Clear	White	Gray	White	Dk Gray	White
Thickness inches	Foam type 🕨	Conform	Conform	Very Conf	Firm	Firm	Firm	n/a	Firm	Conform	Firm	Firm	Conform
(mm)	Adhesive 🕨	<u>Multi-P</u>	urpose	Modified	<u>General</u>	Purpose	<u>Multi-Purp</u>	<u>Gen-Purp</u>	Low Ter	mp Apply	<u>LSE</u>	<u>Gen-Purp</u>	<u>Gen/Multi</u>
0.015 (0.4)		4926			4920								
0.020 (0.5)								4905					
0.025 (0.64)		4936 4936F	4919F	5925	4930 4930F	4929					4932	4646	4618
0.040 (1.0)								4910					
0.045 (1.1)		4941 4941F	4947F	5952	4950	4949	4945 4946		4951	4943	4952	4611	4622
0.062 (1.55)		4956 4956F	4979F	5962						4957		4655	4624
0.080 (2.0)					4955								
0.090 (2.3)		4991											
0.120 (3.0)					4959 4959F								

3MTM VHBTM Tape Product Family Guide

NOTE: For easy product comparison, data in this product information page will be organized by product family.

$\mathbf{3M}^{\text{TM}} \ \mathbf{VHB}^{\text{TM}} \ \mathbf{Tapes}$

Typical Physical Properties

-

Г

Note: The following technical information and data should be considered representative or typical only and should not be used for specification purposes.

3M™	^M VHB™ Ta						7			r			 			
Family	Product Number				Thickne	ess <u>Tolerance</u>		Adhesive Adhesive Type	Foam <u>Type</u>		De lb/ft ³	nsity (kg/m³)	F <u>Type</u>	Release Inches	Liner Thio (mm)	ckness <u>Color</u>
<u>r anny</u>											_					
	4919F	Black		0.025	. ,	± 15%		Multi-Purp	Conform		45 45	(720)	PE Film	0.005	(0.125)	Red
	4926	Gray		0.015	(0.4)	± 15%		Multi-Purp	Conform Conform		45 45	(720)	Paper	0.003	(0.08)	White (printed)
	4936	Gray		0.025	(0.64)	± 15%		Multi-Purp			45	(720)	Paper	0.003	(0.08)	White (printed)
	4936F	Gray		0.025	(0.64)	± 15%		Multi-Purp	Conform		45	(720)	PE Film	0.005	(0.125)	Clear
Ξ	4941	Gray		0.045	(1.1)	± 10%		Multi-Purp	Conform		45	(720)	Paper	0.003	(0.08)	White (printed)
4941	4941F	Gray		0.045	(1.1)	± 10%		Multi-Purp	Conform		45	(720)	PE Film	0.005	(0.125)	Red
	4947F	Black		0.045	(1.1)	± 10%		Multi-Purp	Conform		45	(720)	PE Film	0.005	(0.125)	Red
	4956	Gray		0.062	(1.55)	± 10%		Multi-Purp	Conform		45	(720)	Paper	0.003	(0.08)	White (printed)
	4956F	Gray		0.062	(1.55)	± 10%		Multi-Purp	Conform		45	(720)	PE Film	0.005	(0.125)	Clear
	4979F	Black		0.062	(1.55)	± 10%		Multi-Purp	Conform		45	(720)	PE Film	0.005	(0.125)	Clear
	4991	Gray		0.090	(2.3)	± 10%		Multi-Purp	Conform		45	(720)	PE Film	0.005	(0.125)	Red
	5925	Black		0.025	(0.64)	± 15%		Modified	Very Conf		37	(590)	PE Film	0.005	(0.125)	Red
5952	5952	Black		0.045	(1.1)	± 10%		Modified	Very Conf		37	(590)	PE Film	0.005	(0.125)	Red
ũ	5962	Black		0.062	(1.55)	± 10%		Modified	Very Conf		40	(640)	PE Film	0.005	(0.125)	Red
	4000	\//k:+e		0.045	(0.4)	. 450/		Can Dura	Firm		50	(000)	Donat	0.000	(0.00)	M/bito (printed)
	4920	White		0.015	(0.4)	± 15%		Gen Purp	Firm		50	(800)	Paper	0.003	(0.08)	White (printed)
	4929	Black		0.025	(0.64)	± 15%		Gen Purp	Firm		50	(800)	Polyester	0.002	(0.05)	Clear
	4930	White		0.025	(0.64)	± 15%		Gen Purp	Firm		50	(800)	Paper	0.003	(0.08)	White (printed)
20	4930F	White		0.025	(0.64)	± 15%		Gen Purp	Firm		50	(800)	PE Film	0.005	(0.125)	Red
4950	4949	Black		0.045	(1.1)	± 10%		Gen Purp	Firm		50	(800)	Polyester	0.002	(0.05)	Clear
	4950	White		0.045	(1.1)	± 10%		Gen Purp	Firm		50	(800)	Paper	0.003	(0.08)	White (printed)
	4955	White		0.080	(2.0)	± 10%		Gen Purp	Firm		45	(720)	Polyester	0.002	(0.05)	Clear
	4959	White		0.120	(3.0)	± 10%		Gen Purp	Firm		45	(720)	Polyester	0.002	(0.05)	Clear
	4959F	White		0.120	(3.0)	± 10%		Gen Purp	Firm		45	(720)	PE Film	0.005	(0.125)	Red
4945	4945	White		0.045	(1.1)	± 10%		Multi-Purp	Firm		50	(800)	Paper	0.003	(0.08)	White (printed)
49	4946	White		0.045	(1.1)	± 10%		Multi-Purp	Firm		50	(800)	PE Film	0.005	(0.125)	Clear
0	4905	Clear		0.020	(0.5)	± 15%		Gen Purp	Solid		60	(960)	PE Film	0.005	(0.125)	Red
4910	4910	Clear		0.040	(1.0)	± 10%		Gen Purp	Solid		60	(960)	PE Film	0.005	(0.125)	Red
												. ,			. ,	
			_					. <u> </u>				()			()	-
5	4951	White		0.045	()	± 10%		Low Temp Appl	Firm		50	(800)	Polyester		(0.05)	Clear
4951	4943F	Gray		0.045		± 10%		Low Temp Appl	Conform		45	(720)	Polyester		(0.05)	Clear
	4957F	Gray		0.062	(1.55)	± 10%		Low Temp Appl	Conform		45	(720)	Polyester	0.002	(0.05)	Clear
52	4932	White		0.025	(0.64)	± 15%		LSE	Firm		50	(800)	Paper	0.003	(0.08)	White (printed)
4952	4952	White		0.045	(1.1)	± 10%		LSE	Firm		50	(800)	Paper	0.003	(0.08)	White (printed)
	4611	Dk Gray		0.045	(1 1)	± 10%	1	Gen Purp	Firm		52	(840)	PE Film	0.005	(0.125)	Red
4611		Dk Gray Dk Gray			(0.64)	± 10% ± 15%	1	Gen Purp Gen Purp	Firm		52 52	(840)	PE Film	0.005	(0.125)	Red
46		Dk Gray			(0.04)	± 10%	1	Gen Purp	Firm		52 52	(840)	PE Film	0.005	(0.125)	Red
L	1000			0.002	(0,0	1	Contraip			52	(010)		0.000	(0.120)	Nou
					10		_					(—)			(0)	
	4618	White		0.025	(0.64)	± 15%		Gen/Multi Purp	Conform		45	(720)	PE Film	0.004	(0.10)	Green
2	4000	14/1		0.015	14	4			<u> </u>		4-	(700)	DE	0.001	(0. (0)	0
4622	4622 4624	White White		0.045	(1.1) (1.55)	± 10% ± 10%		Gen/Multi Purp Gen/Multi Purp	Conform Conform		45 45	(720) (720)	PE Film PE Film	0.004 0.004	(0.10) (0.10)	Green Green

$\mathbf{3M}^{\text{\tiny TM}} \ \mathbf{VHB}^{\text{\tiny TM}} \ \mathbf{Tapes}$

Typical Performance Characteristics

Note: The following technical information and data should be considered representative or typical only and should not be used for specification purposes.

	31	I™ VHB™ Tap	es		Dy	namic Adhes	ion Performa	ance	
<u>Family</u>	Product <u>Number</u>	<u>Color</u>	Thickness Inches	90° Pe <u>Ib/in</u>	el Adhesion <u>N/100 mm</u>	Norma <u>Ib/in²</u>	al Tensile <u>kPa</u>	Dynamic (<u>Ib/in²</u>	Overlap Shear <u>kPa</u>
	4919F	Black	0.025	17	(300)	90	(620)	80	(550)
	4926	Gray	0.015	12	(210)	95	(655)	90	(620)
	4936 (F)	Gray	0.025	17	(300)	90	(620)	80	(550)
4941	4941 (F)	Gray	0.045	20	(350)	85	(585)	70	(480)
49	4947F	Black	0.045	20	(350)	85	(585)	70	(480)
	4956 (F)	Gray	0.062	20	(350)	80	(550)	70	(480)
	4979F	Black	0.062	20	(350)	80	(550)	70	(480)
	4991	Gray	0.090	20	(350)	70	(480)	65	(450)
	5925	Black	0.025	17	(300)	90	(620)	90	(620)
5952	5952	Black	0.045	20	(350)	90	(620)	80	(550)
5	5962	Black	0.062	20	(350)	90	(620)	80	(550)
	4920	White	0.015	15	(260)	160	(1100)	100	(690)
	4929	Black	0.025	20	(350)	160	(1100)	100	(690)
	4930 (F)	White	0.025	20	(350)	160	(1100)	100	(690)
4950	4949	Black	0.045	25	(440)	140	(970)	80	(550)
4	4950	White	0.045	25	(440)	140	(970)	80	(550)
	4955	White	0.080	20	(350)	95	(655)	70	(480)
	4959 (F)	White	0.120	20	(350)	75	(520)	55	(380)
45	4945	White	0.045	25	(440)	140	(970)	80	(550)
4945	4946	White	0.045	25	(440)	140	(970)	80	(550)
10	4905	Clear	0.020	12	(210)	100	(690)	70	(480)
4910	4910	Clear	0.040	15	(260)	100	(690)	70	(480)
	4951	White	0.045	18	(315)	110	(760)	80	(550)
4951	4943F	Gray	0.045	20	(350)	85	(585)	70	(480)
4	4957F	Gray	0.062	20	(350)	75	(515)	70	(480)
52	4932	White	0.025	20	(350)	100	(690)	100	(690)
4952	4952	White	0.045	25	(440)	80	(550)	80	(550)
	4611	Dk Gray	0.045	18	(315)	90	(590)	65	(445)
4611	4646	Dk Gray	0.025	15	(250)	100	(690)	80	(550)
4	4655	Dk Gray	0.062	18	(315)	80	(550)	60	(415)
L		•					. ,		
	4618	White	0.025	17	(300)	85	(580)	80	(550)
4622	4622	White	0.045	20	(350)	70	(480)	65	(445)
46	4624	White	0.062	20	(350)	55	(380)	60	(410)
	1027	Winte	0.002	20	(000)	00	(000)	00	(110)



þ

<u>^___</u>

90° Peel Adhesion - Based on ASTM D3330 - To stainless steel, room temperature, jaw speed 12 in/min (305 mm/min). Average force to remove is measured.

Normal Tensile (T-Block Tensile) - ASTM D-897 - To aluminum, room temperature, 1 in² (6.45 cm²), jaw speed 2 in/min (50 mm/min.) Peak force to separate is measured.

Dynamic Overlap Shear - ASTM D-1002 - To stainless steel, room temperature, 1 in² (6.45 cm²), jaw speed 0.5 in/min (12.7 mm/min.) Peak force to separate is measured.

Typical Performance Characteristics

Note: The following technical information and data should be considered representative or typical only and should not be used for specification purposes.

Barly Line State of the state in the state state in the						Sta	atic She	ear		[Ter	nperatur	e Tolera	nce
Product minibas Columnation Thickness inches 72:P 150:P 200:P 250:P					Weig				h will				Long	Term
4919F Black 0.025 1000 500 500 300 (149) 200 (83) 4926 Gray 0.015 1000 500 500 300 (149) 200 (83) 4937 Black 0.045 1000 500 500 300 (149) 200 (83) 4937 Black 0.045 1000 500 500 300 (149) 200 (83) 4937 Black 0.045 1000 500 500 300 (149) 200 (83) 4937 Black 0.062 1000 500 500 250 300 (149) 200 (83) 4938 Gray 0.065 500 500 250 300 (149) 200 (83) 4937 Black 0.025 1500 500 500 250 300 (149) 200 (13) 692 Black 0.045 1500	Family	Product		Thickness		150°F	200°F	250°F			,	. ,		
4926 Gray 0.015 1000 500 500 300 (149) 200 (93) 4936 High Gray 0.025 1000 500 500 300 (149) 200 (93) 4937F Black 0.045 1000 500 500 300 (149) 200 (93) 4965 (F) Gray 0.062 1000 500 500 300 (149) 200 (93) 4991 Gray 0.062 1000 500 500 250 300 (149) 200 (93) 5925 Black 0.025 1000 500 500 250 300 (149) 250 (12) 5962 Black 0.045 1500 500 500 250 300 (149) 250 (12) 4920 White 0.045 1500 500 500 250 300 (149) 200 (03) 4930		4919F	Black	0.025	1000	500	500	. ,	. ,		300	(149)	200	(93)
4938 (F) Gray 0.025 1000 500 500 300 (149) 200 (93) 4941 (F) Gray 0.045 1000 500 500 300 (149) 200 (93) 4956 (F) Gray 0.062 1000 500 500 300 (149) 200 (93) 4991 (F) Gray 0.062 1000 500 500 300 (149) 200 (93) 4991 (F) Gray 0.062 1000 500 500 250 300 (149) 200 (93) 4991 (F) Gray 0.062 1000 500 500 250 300 (149) 250 (121) 5982 Black 0.025 1500 500 500 250 300 (149) 200 (93) 4982 White 0.015 1500 500 500 500 300 (149) 200 (93) 4982														
58 4941 (F) Gray 0.045 1000 500 500 300 (149) 200 (93) 4979F Black 0.062 1000 500 500 300 (149) 200 (93) 4979F Black 0.062 1000 500 500 300 (149) 200 (93) 4991 Gray 0.089 1000 500 500 500 300 (149) 200 (93) 5825 Black 0.062 1000 500 500 250 300 (149) 200 (121) 5625 Black 0.045 1500 500 500 250 300 (149) 200 (121) 4920 White 0.015 1500 500 500 250 300 (149) 200 (13) 4920 White 0.015 1500 500 500 300 (149) 200 (13) 4949		4936 (F)	•			500								
6 4947F Black 0.045 1000 500 500 300 (149) 200 (33) 497F Black 0.062 1000 500 500 300 (149) 200 (33) 497F Black 0.062 1000 500 500 250 300 (149) 200 (33) 4981 Gray 0.090 1000 500 500 250 300 (149) 200 (33) 562 Black 0.045 1000 500 500 250 300 (149) 250 (121) 662 Black 0.062 1500 500 500 250 300 (149) 200 (33) 4920 While 0.015 1500 500 500 300 (149) 200 (33) 4930 F) While 0.045 1500 500 500 300 (149) 200 (33) <		. ,			1000	500	500				300			
4896 (F) Gray 0.062 1000 500 500 300 (149) 200 (93) 4891 Gray 0.062 1000 500 500 500 250 (121) 200 (93) 4891 Gray 0.062 1000 500 500 500 250 (121) 200 (93) 5925 Black 0.025 1000 500 500 250 300 (149) 250 (121) 5952 Black 0.052 1000 500 500 250 300 (149) 250 (121) 5952 Black 0.052 1500 500 500 250 300 (149) 200 (93) 4920 White 0.052 1500 500 500 300 (149) 200 (93) 4950 White 0.045 1500 500 500 300 (149) 200 (93) 4950	494	. ,	-											
4979F Black 0.062 1000 500 500 300 (149) 200 (93) C </th <th></th> <td></td>														
4991 Gray 0.090 1000 500 500 250 (121) 200 (83) 5925 Black 0.025 1000 500 500 250 300 (149) 250 (121) 5952 Black 0.045 1000 500 500 250 300 (149) 250 (121) 5962 Black 0.045 1000 500 500 250 300 (149) 250 (121) 4920 White 0.015 1500 500 500 500 300 (149) 200 (83) 4930 Black 0.045 1500 500 500 300 (149) 200 (83) 4939 Black 0.045 1500 1000 750 750 400 (249) 300 (149) 200 (83) 4945 White 0.045 1500 500 500 500 300 (149) 200		. ,												
Sec. Sec. <th< th=""><th></th><td></td><td></td><td></td><td></td><td></td><td></td><td></td><td></td><td></td><td></td><td></td><td></td><td></td></th<>														
585 5952 Black 0.045 1000 500 250 250 300 (149) 250 (121) 9862 Black 0.062 1500 500 250 300 (149) 250 (121) 4920 White 0.052 1500 500 500 300 (149) 200 (93) 4929 Black 0.025 1500 500 500 300 (149) 200 (93) 4930 (F) White 0.045 1500 500 500 300 (149) 200 (93) 4949 Black 0.045 1500 500 500 300 (149) 200 (93) 4950 White 0.045 1500 1000 750 750 750 400 (204) 300 (149) 4950 White 0.045 1500 500 500 300 (149) 200 (93) 49445			0.09	0.000			000				200	(.=.)	200	(00)
S962 Black 0.062 1000 500 250 300 (149) 250 (121) 4920 White 0.015 1500 500 500 300 (149) 200 (93) 4930 (F) White 0.025 1500 500 500 300 (149) 200 (93) 4930 (F) White 0.025 1500 500 500 300 (149) 200 (93) 4930 (F) White 0.045 1500 500 500 300 (149) 200 (93) 4950 White 0.045 1500 1000 750 750 750 400 (204) 300 (149) 4956 White 0.045 1500 500 500 300 (149) 200 (93) 4946 White 0.045 1500 500 500 300 (149) 200 (93) 4957		5925	Black	0.025	1000	500	500	250			300	(149)	250	(121)
S962 Black 0.062 1000 500 250 300 (149) 250 (121) 4920 White 0.015 1500 500 500 300 (149) 200 (93) 4930 (F) White 0.025 1500 500 500 300 (149) 200 (93) 4930 (F) White 0.025 1500 500 500 300 (149) 200 (93) 4930 (F) White 0.045 1500 500 500 300 (149) 200 (93) 4950 White 0.045 1500 1000 750 750 750 400 (204) 300 (149) 4956 White 0.045 1500 500 500 300 (149) 200 (93) 4946 White 0.045 1500 500 500 300 (149) 200 (93) 4957	952	5952	Black	0.045	1000	500	500	250			300	(149)	250	(121)
4929 Black 0.025 1500 500 500 300 (149) 200 (93) 4930 (F) White 0.025 1500 500 500 300 (149) 200 (93) 4949 Black 0.045 1500 500 500 500 300 (149) 200 (93) 4950 White 0.045 1500 500 500 750 750 400 (204) 300 (149) 200 (93) 4955 White 0.045 1500 1000 750 750 750 400 (204) 300 (149) 499 (F) White 0.120 1500 1000 750 750 750 400 (204) 300 (149) 4945 White 0.045 1500 500 500 300 (149) 200 (93) 4946 White 0.045 1500 500 500 500 30	5	5962	Black	0.062	1000	500	500	250			300	(149)	250	(121)
4929 Black 0.025 1500 500 500 300 (149) 200 (93) 4930 (F) White 0.025 1500 500 500 300 (149) 200 (93) 4949 Black 0.045 1500 500 500 500 300 (149) 200 (93) 4950 White 0.045 1500 500 500 750 750 400 (204) 300 (149) 200 (93) 4955 White 0.045 1500 1000 750 750 750 400 (204) 300 (149) 499 (F) White 0.120 1500 1000 750 750 750 400 (204) 300 (149) 4945 White 0.045 1500 500 500 300 (149) 200 (93) 4946 White 0.045 1500 500 500 500 30	-													
96 97 4930 (F) White 0.025 0.045 1500 1500 500 500 500 500 300 300 (149) (149) 200 (149) (93) 200 97 4955 White 0.045 1500 1000 750 750 750 400 (204) 300 (149) 200 (93) 4955 White 0.045 1500 1000 750 750 750 400 (204) 300 (149) 200 (93) 4955 White 0.045 1500 1000 750 750 750 400 (204) 300 (149) 4945 White 0.045 1500 500 500 300 (149) 200 (93) 67 4945 White 0.045 1500 500 500 300 (149) 200 (93) 67 4995 Clear 0.020 1000 500 500 300 (149) 200 (93) 97 4995 White		4920	White	0.015	1500	500	500				300	(149)	200	(93)
99 4949 Black 0.045 1500 500 500 300 (149) 200 (93) 4950 White 0.045 1500 1000 500 300 (149) 200 (93) 4955 White 0.045 1500 1000 750 750 750 400 (204) 300 (149) 4959 White 0.120 1500 1000 750 750 750 400 (204) 300 (149) 4959 White 0.045 1500 500 500 300 (149) 200 (93) 4945 White 0.045 1500 500 500 300 (149) 200 (93) 4946 White 0.045 1500 500 500 300 (149) 200 (93) 4910 Clear 0.020 1000 500 500 300 (149) 200 (93) 4957F		4929	Black	0.025	1500	500	500				300	(149)	200	(93)
4950 White 0.045 1500 1000 500 300 (149) 200 (83) 4959 White 0.080 1500 1000 750 750 750 400 (204) 300 (149) 959 (F) White 0.120 1500 1000 750 750 750 400 (204) 300 (149) 959 (F) White 0.045 1500 500 500 300 (149) 200 (93) 969 4945 White 0.045 1500 500 500 300 (149) 200 (93) 970 4946 White 0.045 1500 500 500 300 (149) 200 (93) 991 4905 Clear 0.040 1000 500 500 300 (149) 200 (93) 991 White 0.045 1200 500 500 300 (149) 200 (93		4930 (F)	White	0.025	1500	500	500				300	(149)	200	(93)
4950 White 0.045 1500 1000 500 300 (149) 200 (83) 4959 White 0.080 1500 1000 750 750 750 400 (204) 300 (149) 959 (F) White 0.120 1500 1000 750 750 750 400 (204) 300 (149) 959 (F) White 0.045 1500 500 500 300 (149) 200 (93) 969 4945 White 0.045 1500 500 500 300 (149) 200 (93) 970 4946 White 0.045 1500 500 500 300 (149) 200 (93) 991 4905 Clear 0.040 1000 500 500 300 (149) 200 (93) 991 White 0.045 1200 500 500 300 (149) 200 (93	950	4949	Black	0.045	1500	500	500				300	(149)	200	(93)
4959 (F) White 0.120 1500 1000 750 750 400 (204) 300 (149) 96 4945 White 0.045 1500 500 500 300 (149) 200 (93) 96 4946 White 0.045 1500 500 500 300 (149) 200 (93) 96 4946 White 0.045 1500 500 500 300 (149) 200 (93) 96 4905 Clear 0.020 1000 500 500 300 (149) 200 (93) 96 4905 Clear 0.040 1000 500 500 300 (149) 200 (93) 96 4951 White 0.045 1250 500 500 300 (149) 200 (93) 97 4932 White 0.045 1250 500 500 300 (149) 200	4	4950	White	0.045	1500	1000	500				300	(149)	200	(93)
Sec 4945 White 0.045 1500 500 500 300 (149) 200 (93) Get 4946 White 0.045 1500 500 500 300 (149) 200 (93) Get 4905 Clear 0.020 1000 500 500 300 (149) 200 (93) Get 4905 Clear 0.040 1000 500 500 300 (149) 200 (93) Get 4905 Clear 0.040 1000 500 500 300 (149) 200 (93) Get 4951 White 0.045 1250 500 500 300 (149) 200 (93) 4957F Gray 0.062 1500 500 500 300 (149) 200 (93) 4932 White 0.045 1500 500 200 (93) 300 (149) 200 (93)		4955	White	0.080	1500	1000	750	750	750		400	(204)	300	(149)
QC 4905 Clear 0.020 1000 500 500 300 (149) 200 (93) 4910 Clear 0.040 1000 500 500 300 (149) 200 (93) 4951 White 0.045 1250 500 500 300 (149) 200 (93) 4957F Gray 0.045 1250 500 500 300 (149) 200 (93) 4957F Gray 0.045 1250 500 500 300 (149) 200 (93) 4957F Gray 0.062 1000 500 500 300 (149) 200 (93) 4957F Gray 0.062 1500 500 500 300 (149) 200 (93) 4932 White 0.025 1500 500 200 (93) 160 (71) 4611 Dk Gray 0.045 1500 750 750		4959 (F)	White	0.120	1500	1000	750	750	750		400	(204)	300	(149)
QC 4905 Clear 0.020 1000 500 500 300 (149) 200 (93) 4910 Clear 0.040 1000 500 500 300 (149) 200 (93) 4951 White 0.045 1250 500 500 300 (149) 200 (93) 4957F Gray 0.045 1250 500 500 300 (149) 200 (93) 4957F Gray 0.045 1250 500 500 300 (149) 200 (93) 4957F Gray 0.062 1000 500 500 300 (149) 200 (93) 4957F Gray 0.062 1500 500 500 300 (149) 200 (93) 4932 White 0.025 1500 500 200 (93) 160 (71) 4611 Dk Gray 0.045 1500 750 750														
QC 4905 Clear 0.020 1000 500 500 300 (149) 200 (93) 4910 Clear 0.040 1000 500 500 300 (149) 200 (93) 4951 White 0.045 1250 500 500 300 (149) 200 (93) 4957F Gray 0.045 1250 500 500 300 (149) 200 (93) 4957F Gray 0.062 1000 500 500 300 (149) 200 (93) 4957F Gray 0.062 1000 500 500 300 (149) 200 (93) 4957F Gray 0.062 1500 500 500 300 (149) 200 (93) 4932 White 0.025 1500 500 200 (93) 160 (71) 4611 Dk Gray 0.045 1500 750 750	45	4945	White	0.045	1500	500	500				300	(149)	200	(93)
57 4910 Clear 0.040 1000 500 500 300 (149) 200 (93) 1	49	4946	White	0.045	1500	500	500				300	(149)	200	(93)
57 4910 Clear 0.040 1000 500 500 300 (149) 200 (93) 1														
4951 White 0.045 1250 500 500 300 (149) 200 (93) 4957 Gray 0.045 1250 500 500 300 (149) 200 (93) 4957F Gray 0.062 1000 500 500 300 (149) 200 (93) 4957 Gray 0.062 1500 500 500 200 (93) 160 (71) 4952 White 0.025 1500 500 750 750 200 (93) 160 (71) 4611 Dk Gray 0.045 1500 750 750 750 450 (232) 300 (149) 4655 Dk Gray 0.025 1500 750 750 750 450 (232) 300 (149) 4655 Dk Gray 0.025 1500 750 750 750 450 (232) 300 (149) 4653 Dk Gray<	10	4905	Clear	0.020	1000	500	500				300	(149)	200	(93)
56 4943F Gray 0.045 1000 500 500 500 300 (149) 200 (93) 4957F Gray 0.062 1000 500 500 500 300 (149) 200 (93) 6 4957F Gray 0.062 1500 500 500 500 300 (149) 200 (93) 6 4932 White 0.025 1500 500 500 200 (93) 160 (71) 7 4952 White 0.045 1500 500 750 750 750 200 (93) 160 (71) 7 4611 Dk Gray 0.045 1500 750 750 750 450 (232) 300 (149) 7 4646 Dk Gray 0.062 1500 750 750 750 450 (232) 300 (149) 4655 Dk Gray 0.062 1500 750 750 750 450 (232) 300 (149) 4618	49	4910	Clear	0.040	1000	500	500				300	(149)	200	(93)
56 4943F Gray 0.045 1000 500 500 500 300 (149) 200 (93) 4957F Gray 0.062 1000 500 500 500 300 (149) 200 (93) 6 4957F Gray 0.062 1500 500 500 500 300 (149) 200 (93) 6 4932 White 0.025 1500 500 500 200 (93) 160 (71) 7 4952 White 0.045 1500 500 750 750 750 200 (93) 160 (71) 7 4611 Dk Gray 0.045 1500 750 750 750 450 (232) 300 (149) 6 4646 Dk Gray 0.025 1500 750 750 750 450 (232) 300 (149) 4655 Dk Gray 0.062 1500 750 750 750 450 (232) 300 (149) 4618														
4957F Gray 0.062 1000 500 500 300 (149) 200 (93) 6 4957F Gray 0.062 1500 500 200 (93) 160 (71) 66 4932 White 0.025 1500 500 200 (93) 160 (71) 76 4952 White 0.045 1500 500 200 (93) 160 (71) 76 4611 Dk Gray 0.045 1500 750 750 750 450 (232) 300 (149) 76 4664 Dk Gray 0.025 1500 750 750 750 450 (232) 300 (149) 76 4665 Dk Gray 0.025 1500 750 750 750 450 (232) 300 (149) 76 4618 White 0.025 1000 250 250 250 (121) 200 (93) <		4951	White	0.045	1250	500	500				300	(149)	200	(93)
4957F Gray 0.062 1000 500 500 300 (149) 200 (93) 6 4957F Gray 0.062 1500 500 200 (93) 160 (71) 66 4932 White 0.025 1500 500 200 (93) 160 (71) 76 4952 White 0.045 1500 500 200 (93) 160 (71) 76 4611 Dk Gray 0.045 1500 750 750 750 450 (232) 300 (149) 76 4664 Dk Gray 0.025 1500 750 750 750 450 (232) 300 (149) 76 4665 Dk Gray 0.025 1500 750 750 750 450 (232) 300 (149) 76 4618 White 0.025 1000 250 250 250 (121) 200 (93) <	1951	4943F	Gray	0.045	1000	500	500				300	(149)	200	(93)
4611 Dk Gray 0.045 1500 750 750 750 450 (232) 300 (149) 4646 Dk Gray 0.025 1500 750 750 750 450 (232) 300 (149) 4655 Dk Gray 0.025 1500 750 750 750 450 (232) 300 (149) 4655 Dk Gray 0.025 1500 750 750 750 450 (232) 300 (149) 4655 Dk Gray 0.025 1000 250 250 250 250 (121) 200 (93) 60 4622 White 0.045 1000 250 250 250 (121) 200 (93)	4	4957F	Gray	0.062	1000	500	500				300	(149)	200	(93)
4611 Dk Gray 0.045 1500 750 750 750 450 (232) 300 (149) 4646 Dk Gray 0.025 1500 750 750 750 450 (232) 300 (149) 4655 Dk Gray 0.025 1500 750 750 750 450 (232) 300 (149) 4655 Dk Gray 0.025 1500 750 750 750 450 (232) 300 (149) 4655 Dk Gray 0.025 1000 250 250 250 250 (121) 200 (93) 60 4622 White 0.045 1000 250 250 250 (121) 200 (93)														
4611 Dk Gray 0.045 1500 750 750 750 450 (232) 300 (149) 4655 Dk Gray 0.025 1500 750 750 750 450 (232) 300 (149) 4655 Dk Gray 0.025 1500 750 750 750 450 (232) 300 (149) 4655 Dk Gray 0.025 1500 750 750 750 450 (232) 300 (149) 4655 Dk Gray 0.025 1000 250 250 750 750 750 450 (232) 300 (149) 4618 White 0.025 1000 250 250 250 (121) 200 (93) 66 4622 White 0.045 1000 250 250 250 (121) 200 (93)	52	4932	White	0.025	1500	500					200	(93)	160	(71)
56 4646 Dk Gray 0.025 1500 750 750 750 750 450 (232) 300 (149) 4655 Dk Gray 0.062 1500 750 750 750 750 450 (232) 300 (149) 6 6 6 7 7 7 7 7 7 7 9 450 (232) 300 (149) 6 0 0 0 0 2 0	49:	4952	White	0.045	1500	500					200	(93)	160	(71)
56 4646 Dk Gray 0.025 1500 750 750 750 750 450 (232) 300 (149) 4655 Dk Gray 0.062 1500 750 750 750 750 450 (232) 300 (149) 6 6 6 7 7 7 7 7 7 7 9 450 (232) 300 (149) 6 0 0 0 0 2 0														
4655 Dk Gray 0.062 1500 750 750 750 450 (232) 300 (149) 4618 White 0.025 1000 250 250 250 250 (121) 200 (93) 4622 White 0.045 1000 250 250 250 (121) 200 (93)		4611	Dk Gray	0.045	1500	750	750	750	750		450	(232)	300	(149)
4655 Dk Gray 0.062 1500 750 750 750 450 (232) 300 (149) 4618 White 0.025 1000 250 250 250 250 (121) 200 (93) 4622 White 0.045 1000 250 250 250 (121) 200 (93)	611	4646	Dk Gray	0.025	1500	750	750	750	750		450	(232)	300	(149)
X 4622 White 0.045 1000 250 250 (121) 200 (93)	4	4655	Dk Gray	0.062	 1500	750	750	750	750		450	(232)	300	
K 4622 White 0.045 1000 250 250 (121) 200 (93)														
X 4622 White 0.045 1000 250 250 (121) 200 (93)		4618	White	0.025	1000	250	250				250	(121)	200	(93)
	622	4622	White	0.045	1000	250	250				250	(121)	200	(93)
4624 White 0.062 1000 250 250 250 250 (121) 200 (93)	4	4624	White	0.062	1000	250	250				250			



Static Shear - ASTM D3654 - To stainless steel, tested at various temperatures and gram loadings. 0.5 in^2 (3.22 cm²). Will hold listed weight for 10,000 minutes (approximately 7 days). Conversion: 1500 g/0.5 in² equals 6.6 lb/in²; 500 g/0.5 in² = 2.2 lb/in².

Short Term Temperature Tolerance - No change in room temperature dynamic shear properties following 4 hours conditioning at indicated temperature with 100 g/static load. (Represents minutes, hours in a process type temperature exposure).

Long Term Temperature Tolerance - Maximum temperature where tape supports at least 250 g load per 0.5 in² in static shear for 10,000 minutes. (Represents continuous exposure for days or weeks.

$3M^{TM} VHB^{TM} Tapes$

									Ма	aximum	Roll Leng	yth	
Tape Th <u>inches</u>	ickness <u>(mm)</u>	Standar <u>yards</u>	d Length (meters)	Minimur <u>inches</u>	n Width <u>(mm)</u>	Maximu <u>inches</u>	ım Width <u>(mm)</u>		l"up to 3/8" p to 9.5mm) <u>(meters)</u>		3" up to 1/2" p to 12.7mm) <u>(meters)</u>		" and wider and wider) (meters)
0.015	(0.4)	72	(65.8)	0.25	(6.4)	48	(1220)	144	(131.6)	175	(160)	360	(330)
0.020	(0.5)	72	(65.8)	0.25	(6.4)	48	(1220)	72	(65.8)	108	(98.8)	175	(160)
0.025	(0.64)	72	(65.8)	0.25	(6.4)	48	(1220)	72	(65.8)	108	(98.8)	175	(160)
0.040	(1.0)	36	(32.9)	0.25	(6.4)	48	(1220)	72	(65.8)	108	(98.8)	144	(131.6)
0.045	(1.1)	36	(32.9)	0.25	(6.4)	48	(1220)	72	(65.8)	108	(98.8)	144	(131.6)
0.062	(1.55)	36	(32.9)	0.25	(6.4)	46	(1170)	72	(65.8)	72	(65.8)	108	(98.8)
0.080	(2.0)	36	(32.9)	0.25	(6.4)	46	(1170)	36	(32.9)	36	(32.9)	72	(65.8)
0.090	(2.3)	36	(32.9)	0.25	(6.4)	46	(1170)	36	(32.9)	36	(32.9)	72	(65.8)
0.120(495	9) (3.0)	36	(32.9)	0.5	(12.7)	46	(1170)	N/A	N/A	N/A	N/A	36	(32.9)
0.120(495	9F) (3.0)	36	(32.9)	0.25	(6.4)	46	(1170)	36	(32.9)	36	(32.9)	36	(32.9)

Slitting Tolerance

Standard slitting tolerance $\pm 1/32$ inch (± 0.031 inch, ± 0.8 mm).

Precision slitting with slitting tolerance of $\pm 1/64$ inch (± 0.016 in., ± 0.44 mm) is available on select products with minimum order of full web increments.

Core Size

All products are available on a 3 inch ID Core (76.2 mm).

Converted Parts

In addition to standard and custom roll sizes available from 3M through the distribution network, 3MTM VHBTM Tapes are also available in limitless shapes and sizes through the 3M Converter network. For additional information, contact 3M Converter Markets at 1-800-223-7427 or on the web at www.3M.com/converter.

Shelf Life

All 3MTM VHBTM Tapes have a shelf life of 24 months from date of manufacture when stored at 40°F to 100°F (4°C to 38°C) and 0-95% relative humidity. The optimum storage conditions are 72°F (22°C) and 50% relative humidity.

Performance of tapes is not projected to change even after shelf life expires; however, 3M does suggest that 3MTM VHBTM Tapes are used prior to the shelf life date whenever possible.

The manufacturing date is available on all 3MTM VHBTM Tape cores as the lot number. The lot number, typically a 4 digit code, is a Julian date (Y D D D). The first digit refers to the year of manufacture, the last 3 digits refer to the days after January 1. Example: A lot number of 4266 would translate to a date of manufacture of Sept. 22 (266th day of year) in 2004. On most products this is found as the 4 digits after the "9" following the product number. For tapes printed continuously around the core (e.g. 3MTM VHBTM Tape 5952 family) the lot number typically will be the string of 4 digits preceding the product number.

Additional Typical Performance Characteristics

Note: The following technical information and data should be considered representative or typical only and should not be used for specification purposes.

640

630

330

Outgassing:

% TML	%VCM	%WVR
0.77	0.01	0.21
2.41	0.66	0.23
1.24	0.01	0.19
	0.77 2.41	0.77 0.01 2.41 0.66

TML - Total Mass Loss

VCM - Volatile Condensible Materials

WVR - Water Vapor Regained

NASA Reference Publication, "Outgassing Data for Selecting Spacecraft Materials", (11/18/2004) Available online at http://outgassing.nasa.gov

Dielectric Constant

3M™ VHB™	Dielectric	Dissipation
Tapes	Constant	Factor
4941 at 1 kHz	2.29	0.0245
at 1 MHz	1.99	0.0374
5952 at 1 kHz	2.14	0.0065
at 1 MHz	1.95	0.0506
4950 at 1 kHz	2.28	0.0227
at 1 MHz	1.99	0.0370
4910 at 1 kHz	3.21	0.0214
at 1 MHz	2.68	0.0595
4611 at 1 kHz	2.80	0.0130
at 1 MHz	2.43	0.0564

3М™ VHB™ (in volts/mil) Tapes 4941 360 4926 330 5952 455 5925 520 460 4950

Dielectric Breakdown Strength

(ASTM D149)

4920

4910

4611

Thermal Conductivity - K-value

3M™ VHB™ Tapes	<u>BTU in/</u> hr ft² °F	(w/mK)
4941	0.53	(0.08)
5952	0.37	(0.05)
4950/4945	0.63	(0.09)
4910	1.09	(0.16)
4611	0.77	(0.11)

R-Value = thickness

K-value (When units of K-value are BTU-in/hr ft² °F and thickness is given in inches.)

3M [™] VHB [™] Tapes/ Product Families	Substrates	Temperat Minimum	ure Rating Maximum
4919F, 4926, 4936,	Ceramic	-35°C	110°C
4936F, 4941, 4941F, 4947F, 4956, 4956F, 4979F	Aluminum, Galvanized steel, stainless steel, enameled steel, nickel coated ABS, glass (with or without silane coating) PVC, glass/epoxy, PBT, polycarbonate, acrylic/polyurethane paint, polyester paint	-35°C	90°C
	ABS	-35°C	75°C
4920, 4930, 4950	Aluminum, galvanized steel, enameled steel, stainless steel, ceramic, glass/epoxy	-35°C	110°C
	PBT, Acrylic	-35°C	90°C
	ABS, Polycarbonate, Rigid PVC	-35°C	75°C
4945, 4946	Phenolic, aluminum, galvanized steel, alkyd enamel	-35°C	110°C
	ABS, polycarbonate, polyimide, stainless steel, acrylic/polyurethane paint, polyester paint	-35°C	90°C
	unplasticized PVC	-35°C	75°C
5925, 5952, 5962	Polycarbonate, aluminum, acrylic/polyurethane paint, galvanized steel, polyester paint	-35°C	90°C
	Rigid PVC	-35°C	75°C
5952	Acrylic, Cellulose Acetate Butyrate	-35°C	90°C
4991	Polycarbonate, aluminum, acrylic/ polyurethane paint, polyester paint	-35°C	90°C
4611, 4646, 4655	Stainless steel, aluminum, galvanized steel, glass, glass/epoxy, phenolic	-35°C	110°C
	Nylon, polycarbonate	-35°C	90°C
	ABS, rigid PVC	-35°C	75°C

A current list can be found at www.ul.com (select certifications, search file MH17478)

4611 1.4 x 10¹⁵

Typical 3M[™] VHB[™] Tape Properties for Modeling

Volume Resistivity

(in ohm-cm)

2.1 x 10¹⁴

2.5 x 1014

1 5 x 10¹⁵

1.7 x 10¹⁵

3.1 x 10¹⁵

Thermal Coefficient

of Expansion

Resistivity (ASTM D257) ЗМ™ VHB™

Tapes 4941

5952

4950

4920

4910

1 x 10⁻⁴ in/in/°F

1.8 x 10⁻⁴ mm/mm/°C

Shear Modulus (@25°C, 1 Hz)

4950 Family: 6 x 105 Pa

4941 Family: 3 x 105 Pa

(Shear Modulus is both temperature and frequency dependent).

Youngs Modulus: For VHB tapes the Youngs

Modulus will be about 3 times the Shear Modulus.

Poisson's Ratio

0.49

Solvent and Fuel Resistance

Surface Resistance

(in ohms/square)

2.7 x 10¹

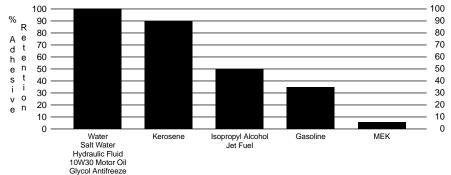
>1016

>1016

>1016

>1016

>1016



Test Method

- · Tape between stainless steel and aluminum foil.
- 72 hours dwell at room temperature.
- Solvent immersion for 72 hours.
- Test within 45 minutes after removing from solvent.
- 90° peel angle.
- 12 in./min. rate of peel.
- · Peel adhesion compared to control.

Note: Continuous submersion in chemical solutions is not recommended. The above information is presented to show that occasional chemical contact should not be detrimental to tape performance in most applications in ordinary use

Category QOQW2 Component - Polymeric Adhesive Systems, Electrical Equipment

3M[™] VHB[™] Tapes

UL746C Listings - File MH 17478

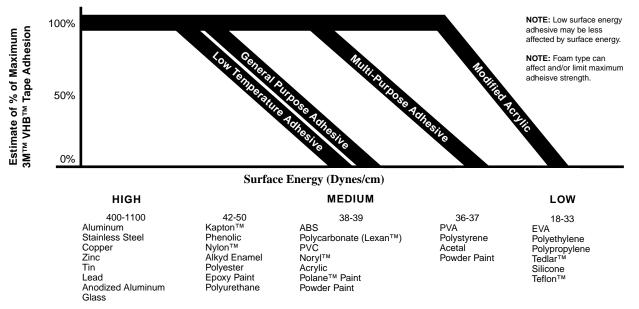
$3M^{\text{TM}} VHB^{\text{TM}} Tapes$

Design and Tape Selection Considerations

Choose the right tape for the substrate: Adhesives must flow onto the substrate surfaces in order to achieve intimate contact area and allow the molecular force of attraction to develop. The degree of flow of the adhesive on the substrate is largely determined by the surface energy of the substrate.



This illustration demonstrates the effect of surface energy on adhesive interfacial contact. High surface energy materials draw the adhesive closer for high bond strength.



Relationship of Adhesion and Surface Energy for 3MTM VHBTM Tape Adhesive Families

NOTES: There are a wide variety of formulations, surfaces finishes and surface treatments available on substrate materials which can affect adhesion. This chart is intended to provide only a rough estimate of the adhesion levels which can be expected on some common materials relative to a reference surface such as aluminum. Light surface abrasion will significantly increase adhesion levels on many materials, except when using tapes 4952/4932.

- ► Use the right tape thickness: The necessary thickness of tape depends on the rigidity of substrates and their flatness irregularity. While the 3MTM VHBTM Tapes will conform to a certain amount of irregularity, they will not flow to fill gaps between the materials. For bonding rigid materials with normal flatness, consider use of tapes with thickness of 45 mils (1.1 mm) or greater. As the substrate flexibility increases thinner tapes can be considered.
- ► Use the right amount of tape: Because 3MTM VHBTM Tapes are viscoelastic by nature their strength and stiffness is a function of the rate at which they are stressed. They behave stronger with relatively faster rate of stress load (dynamic stresses) and will tend to show creep behavior with stress load acting over a long period of time (static stresses). As a general rule, for static loads, approximately four square inches of tape should be used for each pound of weight to be supported in order to prevent excessive creep. For dynamic loads, the dynamic performance characteristics provided on page 4 should be useful, factoring in the appropriate safety factors.
- ► Allow for thermal expansion/contraction: 3MTM VHBTM Tapes can perform well in applications where two bonded surfaces may expand and contract differentially. Assuming good adhesion to the substrates, the tapes can typically tolerate differential movement in the shear plane up to 3 times their thickness.
- ► Bond Flexibility: While an advantage for many applications where allowing differential movement is a benefit, the tape bonds are typically more flexible than alternate bonding methods. Suitable design modifications or periodic use of rigid fasteners or adhesives may be needed if additional stiffness is required.
- ► Severe Cold Temperature: Applications which require performance at severe cold temperatures must be thoroughly evaluated by the user if the intended use will subject the tape product to high impact stresses. A technical bulletin "3MTM VHBTM Tape Cold Temperature Performance" is available for additional information. (70-0707-3991-0)

Application Techniques

► Clean: Most substrates are best prepared by cleaning with a 50:50 mixture of isopropyl alcohol (IPA*) and water prior to applying 3MTM VHBTM Tapes.

Exceptions to the general procedure that may require additional surface preparation include:

- Heavy Oils: A degreaser or solvent-based cleaner may be required to remove heavy oil or grease from a surface and should be followed by cleaning with IPA/water.
- Abrasion: Abrading a surface, followed by cleaning with IPA/water, can remove heavy dirt or oxidation and can increase surface area to improve adhesion.
- Adhesion Promoters: Priming a surface can significantly improve initial and ultimate adhesion to many materials such as plastics and paints.
- **Porous surfaces:** Most porous and fibered materials such as wood, particleboard, concrete, etc. need to be sealed to provide a unified surface.
- Unique Materials: Special surface preparation may be needed for glass and glass-like materials, copper and copper containing metals, and plastics or rubber that contain components that migrate (e.g. plasticizers).

Refer to 3M Technical Bulletin "Surface Preparation for 3M[™] VHB[™] Tape Applications" for additional details and suggestions. (70-0704-8701-5)

*Note: These cleaner solutions contain greater than 250 g/l of volatile organic compounds (VOC). Please consult your local Air Quality Regulations to be sure the cleaner is compliant. When using solvents, be sure to follow the manufacturer's precautions and directions for use when handling such materials.

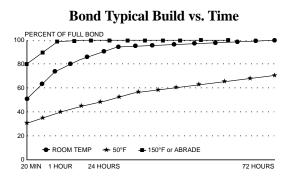
Pressure: Bond strength is dependent upon the amount of adhesive-to-surface contact developed. Firm application pressure develops better adhesive contact and helps improve bond strength. Typically, good surface contact can be attained by applying enough pressure to insure that the tape experiences approximately 15 psi (100 kPa) pressure. Either roller or platen pressure can be used. Note that rigid surfaces may require 2 or 3 times that much pressure to make the tape experience 15 psi.

► **Temperature:** Ideal application temperature range is 70°F to 100°F (21°C to 38°C). Pressure sensitive adhesives use viscous flow to achieve substrate contact area. Minimum suggested application temperatures:

- 50°F (10°C): 3MTM VHBTM Tapes 4950, 5952, 4910, 4952, 4611, 4622 families.
- 60°F (15°C): 3MTM VHBTM Tapes 4941, 4945 families.
- 32°F (0°C): 3МTM VHBTM Tape 4951 families.
- **Note:** Initial tape application to surfaces at temperatures below these suggested minimums is not recommended because the adhesive becomes too firm to adhere readily. However, once properly applied, low temperature holding is generally satisfactory.

To obtain good performance with all 3MTM VHBTM Tapes, it is important to ensure that the surfaces are dry and free of condensed moisture.

► Time: After application, the bond strength will increase as the adhesive flows onto the surface. At room temperature approximately 50% of ultimate bond strength will be achieved after 20 minutes, 90% after 24 hours and 100% after 72 hours. This flow is faster at higher temperatures and slower at lower temperatures. Ultimate bond strength can be achieved more quickly (and in some cases bond strength can be increased) by exposure of the bond to elevated temperatures (e.g. 150°F [66°C] for 1 hour). This can provide better adhesive wetout onto the substrates. Abrasion of the surfaces or the use of primers/ adhesion promoters can also have the effect of increasing bond strength and achieving ultimate bond strength more quickly.



3M[™] VHB[™] Tapes

Special Cases:

Rough Surfaces with 3MTM VHBTM Tapes 4932/4952 – 3MTM VHBTM Tapes 4932/4952 were designed to adhere to many low surface energy substrates. Rough surfaces created by light abrasion or textured molds are typically detrimental to bond strength with this tape family.

Plasticized Vinyl – Plasticizers compounded in soft vinyl can migrate into adhesives and significantly change their performance characteristics. 3MTM VHBTM Tapes 4941 and 4945 families have very good plasticizer resistance and adhesion to many vinyl formulations. Because of the wide variation in vinyl formulations, however, evaluation by the user must be conducted with the specific vinyl used to ensure that performance will be satisfactory over time. Problems related to plasticizer migration can often be predicted by accelerated aging of assembled parts at 150°F (66°C) for one week).

Product Use	tests or experience tha the use and performan which the product is us perform. Since these fa	t 3M believes are reliable. However, ce of a 3M product in a particular ap ed and the time and environmental ictors are uniquely within the user's roduct to determine whether it is fit	s contained in this document are based upon many factors beyond 3M's control can affect oplication, including the conditions under conditions in which the product is expected to knowledge and control, it is essential that the for a particular purpose and suitable for the
Limited Warranty	in material and manufa INCLUDING BUT NOT FITNESS FOR A PART the use or inability to us	cture. 3M MAKES NO OTHER WAF LIMITED TO, ANY IMPLIED WARF ICULAR PURPOSE. This limited w	at 3M [™] VHB [™] Tape will be free of defects RRANTIES, EXPRESS OR IMPLIED, RANTY OF MERCHANTABILITY OR arranty does not cover damage resulting from e, workmanship in application, or application dures.
Limitation of Remedies and Liability	REMEDY, AT 3M'S OP REPLACE THE DEFEC	FION, SHALL BE TO REFUND THE CTIVE 3M™ VHB™ TAPE. 3M shall special, incidental, or consequentia	warranty period stated above. THE EXCLUSIVE PURCHASE PRICE OF OR TO REPAIR OR not otherwise be liable for loss or damages, I, regardless of the legal theory asserted,
ЗM	This Industrial Adhesives and T		r a 3M quality system registered to ISO 9001:2000 standards.
Industrial Business Industrial Adhesives and Tape 3M Center, Building 21-1W-10, St. Paul, MN 55144-1000 800-362-3550 • 877-369-2923 (f www.3M.com/vhb	900 Bush Avenue	Recycled Paper 40% pre-consumer 10% post-consumer - 10 -	Kapton, Tedlar, Nylon and Teflon are registered trademarks of E.I. Dupont De Nemours & Co. Inc. Lexan and Noryl are registered trademarks of General Electric Co. Polane is a registered trademark of Sherwin Williams Co. Printed in U.S.A. ©3M 2005 70-0709-3863-7 (11/05)